

# 2012 INDEPENDENT BROKER-DEALER SURVEY









## 1. LPL Financial

Product Distribution Mutual Funds 13% Fixed Annuities 4%	Number of producing reps 2011	Gross revenue (\$MM) 2011	Gross revenue per rep 2011	Payout percentage 2011	Employees to reps	AUM (\$MM) 2011
Individual Securities 5%	12,847	3,338.5	259.862	87	0.2:1	328.515.6
Insurance 1%	Specializatio					
Variable Annuities 23%		isors with a full	range of finar	cial products	Offers expertis	e in a broad
Real Estate 0%		Ith manageme				
Alternative Investments 3%		sulting, retirem				
Asset Mgmt. Fees 30%		-				
Other 21%	Compliance	Support compliance tect	hnology and se	ervices is desig	ned to serve a	wisors The
Contact: www.joinlpl.com		platform serves				

Michael Herley 212.521.4897

## e platform serves as busine artner to advisors while working closely with them and acting proactively on their behalf.

## 2. Ameriprise Financial

Product Distribution			Number of	Gross	Gross			
Mutual Funds	21%		producing reps	revenue (\$MM)	revenue per rep	Payout percentage	Employees to	AUM (\$MM)
Fixed Annuities	0%		2011	2011	2011	2011	reps	2011
Individual Securities	s 2%		7.500	2,841.1	378.813	95	N/A	248.628.9
Insurance	4%		.,		576,615	75	10770	240,020.7
Variable Annuities	13%		Specializatio	<b>n</b> alternatives, ins	uranco annuit	ios assot man	agomont	
Real Estate	4%		Retirement, a	internatives, ins	surance, armun		agement.	

#### **Compliance Support**

Provides field and corporate compliance resources and online compliance snapshots with best practices, product advice and risk reduction tips. Works with regulators and trade groups to support clients and advocate for reasonable solutions. Centrally supervised field reps oversee trades, accounts, advice, OBAs and other activities and functions.

Contact: www.joinameriprise.com Manish Dave 612.671.0932

Alternative Investments 0%

Asset Mgmt. Fees

Product Distribution

Mutual Funds

Insurance

Real Estate

**Fixed Annuities** 

Variable Annuities

Asset Mgmt. Fees

Individual Securities 11%

Alternative Investments 0%

Other

## 3. Raymond James Financial Services

0%

56%

27%

2%

1%

15%

0%

41%

3%

Number of producing reps 2011	Gross revenue (\$MM) 2011	Gross revenue per rep 2011	Payout percentage 2011	Employees to reps	AUM (\$MM) 2011
3,182	1,186.9	373,033	90	1:1.25	150,100.0
their specialti	access to reso es. These inclu	de wealth soluti	tise to help guid ons; retirement RJ Insurance Gro	solutions; finar	ncial planning;

Other Contact: www.advisorchoice.com Bill Van Law 888.900.7041

### **Compliance Support**

Compliance specialists support financial advisors and fulfill mutual regulatory and risk management responsibilities.

Funds; Equity Research; Investment Banking; Capital Markets and RJ Marketing.

### 4. Lincoln Financial Network

Product Distribution		Number of producing	Gross	Gross	Payout	Employees	AUM
Mutual Funds	11%	reps	(\$MM)	per rep	percentage	to	(\$MM)
Fixed Annuities	1%	2011	2011	2011	2011	reps	2011
Individual Securities	5 1%	8,148	784.8	N/A	52-95	N/A	140.720.2
nsurance	37%			11773	52 75	1177	140,720.2
/ariable Annuities	27%	Specialization		ons to boln hus	iness owners, pr	ofossionals ov	ocutivos and
Real Estate	0%				n, retirement and		
Alternative Investment	s 3%				d national accou		
Asset Mgmt. Fees	17%			erage firms to h	elp advisors per	etrate their tar	get market.
Other	3%	Compliance				<b>6</b> 11	
<b>Contact:</b> www.JoinLl Christopher W. Flint 866.536.6630		ness, includi ments, provi	ng developing a	and maintainir tification of ac	and resolving is ng a privacy poli dvisory fees in co	cy, creating cl	ient agree-



## 5. Commonwealth Financial Network

Product DistributionMutual Funds16%Fixed Annuities0%	Number of producing reps 2011	Gross revenue (\$MM) 2011	Gross revenue per rep 2011	Payout percentage 2011	Employees to reps	AUM (\$MM) 2011
Individual Securities 2%	1,415	640.4	452,550	91	1:2.6	63,762,0
Insurance 3%			102,000		11210	00770210
Variable Annuities 15%	Specializatio		hat offers the a	dvisory sorvico	s rosparch an	d othor
Real Estate 0%			what's best for			

resources needed to deliver what's best for clients. Direct access to support needed at every level, including that from managing partners which helps ensure you can advocate effectively for clients.

#### **Compliance Support**

Company's professionals act as advisors' partners and counselors. Focus is on helping advisors achieve goals rather than simply dictating rules.

#### Contact: www.commonwealth.com Andrew Daniels 866.462.3638

52%

8%

## 6. AXA Advisors

Alternative Investments 4%

Asset Mgmt. Fees

Other

Product Distribution Mutual Funds	10%		Number of producing reps	Gross revenue (\$MM)	Gross revenue per rep	Payout percentage	Employees to	AUM (\$MM)
Fixed Annuities	0%		2011	2011	2011	2011	reps	2011
Individual Securitie	s 1%		5.284	572.5	108,346	50-80	1:26	22,106.0
Insurance	16%		-/		100,540	30-00	1.20	22,100.0
Variable Annuities	55%		Specializatio		financial produ	ete to bolo elior	nts work toward	le their finan
Real Estate	1%						alth manageme	
Alternative Investmen	ts 0%						vices, life insura	
Asset Mgmt. Fees	15%			03(b) product	S.	-		-
Other	2%		Compliance					
Contact: www.AXA- Michele Baron	Equitab	le.com	tions. Financ	ial professiona	als are supporte	ed by a professi	ated to complia ional, centralize ceting materials	ed corporate

Michele Baron 212.314.5434

3%

4%

0%

4%

67%

0%

1%

8%

13%

Product Distribution Mutual Funds

**Fixed Annuities** 

Insurance

**Real Estate** 

Other

Individual Securities

Variable Annuities

Asset Mgmt. Fees

Alvssa Garrick

888.883.4684

Alternative Investments

Contact: www.metlife.com

## 7. Met Life Securities (Part of MetLife Broker-Dealer Group)

Number of producing reps 2011	Gross revenue (\$MM) 2011	Gross revenue per rep 2011	Payout percentage 2011	Employees to reps	AUM (\$MM) 2011
5,198	560.4	107,816	64	N/A	17,441.8
Specialization					

munications, conducts surveillance and exams, and manages regulatory matters.

Specialization includes insurance and annuity strategies, retirement and estate planning, Education funding, financial planning, investment and savings solutions, wealth management and advisory services, brokerage services, private wealth solutions, alternative investments.

#### **Compliance Support**

Services include centralized compliance support, advice, and on-site training for all registered reps through a corporate ethics and compliance team which interprets regulatory requirements, establishes work processes, and addresses compliance issues.

## 8. Northwestern Mutual

Product Distribution Mutual Funds Fixed Applyition	24%		Number of producing reps	Gross revenue (\$MM)	Gross revenue per rep	Payout percentage	Employees to	AUM (\$MM)
Fixed Annuities	0%		2011	2011	2011	2011	reps	2011
ndividual Securitie	es 1%		5,804	510.1	87.895	up to 90	1:23.5	71.330.1
nsurance	3%				07,070	up 10 70	1.20.0	, 1,000.
ariable Annuities	12%		Specializatio			C1		
Real Estate	0%					e financial secu nd then address		
Alternative Investmen	its 0%					tern Mutual and		
Asset Mgmt. Fees	38%		an array of s	olutions.				
Other	22%		Compliance	Support				
Contact: www.north	hwestern	mutual.com	Reps are sup	ported throug		narketing mater		

Jennifer O'Leary 414.665.2542

and supervisory procedures, complaints and sales practices investigations, errors and omissions insurance, securities and insurance transaction monitoring.



## 9. Securities America

40%

10%

Product Distribution	Number of	Gross	Gross			
Mutual Funds 30%	producing reps	revenue (\$MM)	revenue per rep	Payout percentage	Employees to	AUM (\$MM)
Fixed Annuities 1%	2011	2011	2011	2011	reps	2011
Individual Securities 2%	1.536	444.3	289.258	95	1:3.92	39,100.0
Insurance 1%	.,		207,230	75	1.3.72	59,100.0
Variable Annuities 14%	Specializatio		is provided su	poorting the by	while DIA mode	l inductry
Real Estate 0%			e distribution, f			
Alternative Investments 2%			ed on advisors			so gronni,

#### **Compliance Support**

Compliance technology helps advisors fulfill regulatory obligations, from trade review to advertising review tracking, automated email surveillance, online firm element education, and automatic imaging for all documents.

# 10. Royal Alliance

Contact: www.joinsai.com

Gregg Johnson 800.747.6111 ext 1002

Asset Mgmt. Fees

Other

Product Distribution		Number of	Gross	Gross	<b>_</b> .		
Mutual Funds 22%		producing reps	revenue (\$MM)	revenue per rep	Payout percentage	Employees to	AUM (\$MM)
Fixed Annuities 0%		2011	2011	2011	2011	reps	2011
Individual Securities 3%		1.757	401.9	228,730	80-97	1:7.4	42,662,3
Insurance 2%				220,730	00 //	1.7.4	42,002.5
Variable Annuities 26%		Specializatio		offers completel	v open architer	ture platform	allowing advi
Real Estate 2%				erate their pract			
Alternative Investments 0%							
Asset Mgmt. Fees 43%		Compliance					
Other 2%				f support advise ompliance tools			
Contact: www.royalalliance	e.com			Social Media co			

make staying compliant easy.

Contact: www.royalalliance.com Kevin Beard 800.821.5100 ext 5406

### 11. Cambridge Investment Research

Product Distribution	Number of	Gross	Gross			
Mutual Funds 14%	producing reps	revenue (\$MM)	revenue per rep	Payout percentage	Employees to	AUM (\$MM)
Fixed Annuities 1%	2011	2011	2011	2011	reps	2011
Individual Securities 3%	2,115	396.9	198.217	91	1:4.8	42.030.7
Insurance 5%			170,217	71	1.4.0	42,030.7
Variable Annuities 15%	Specializatio			n onorgonou b	uclasso contin	uitu plana
Real Estate 2%				n, emergency b I media, corpor		
Alternative Investments 1%				nter featuring o		
Asset Mgmt. Fees 57%	or outsourcir	ng solutions in	cluding use of	a virtual assista	ant-solutions	
Other 2%	achieving mu Compliance		n an independe	ent environment	t.	

Contact: www.joincambridge.com Kyle Selberg 800.777.6080 ext 1163

#### Provides common-sense compliance to rep-advisors by analyzing each individual situation. The team is dedicated to providing routine guidance and support, prompt advertising review, required training assistance, and portability of client information.

library of nearly 5,000 pre-approved, customizable marketing and advertising pieces

## 12. NFP Advisor Services Group (& Affiliates)

Product Distribution		
Mutual Funds	11%	
Fixed Annuities	0%	
Individual Securities	2%	
Insurance	31%	
Variable Annuities	21%	
Real Estate	1%	
Alternative Investments	3%	
Asset Mgmt. Fees	23%	
Other	8%	



Number of producing reps 2011	Gross revenue (\$MM) 2011	Gross revenue per rep 2011	Payout percentage 2011	Employees to reps	AUM (\$MM) 2011
1,345	369.2	274,482	93	1:8	9,682.3

#### Specialization

Provides service, technology and training to independent financial advisors, RIAs and hybrid RIAs specializing in wealth management and/or corporate services.

#### **Compliance Support**

Compliance staff and monitoring systems assist producers in growing their brokerage and investment advisory business within the regulatory environment.

Contact: www.nfp.com Ken Jones 512.697.6162

## 13. Financial Network Investment Corporation (A Cetera Company)

Product Distribution			Number of	Gross	Gross			
Mutual Funds 2 Fixed Annuities	2 <mark>4%</mark> 0%		producing reps 2011	revenue (\$MM) 2011	revenue per rep 2011	Payout percentage 2011	Employees to reps	AUM (\$MM) 2011
Individual Securities	3%		1.842	351.8	191.005	up to 88	1:4.5	40,905,9
Insurance Variable Annuities 1	5% 19%		Specializatio		,	sources with loc		
Real Estate	2% 1%		teams, helps	Financial Netw	/ork promote gr	owth at every s	tage of an advi	sor's career,

١ġ isors to assisting in business planning, practice ıy acquisitions and succession planning.

#### Compliance Support

Staff partners with reps to monitor the regulatory environment, rule changes and promote best practices in compliance and risk management. Nationwide meetings, compliance alerts, and a proprietary CE program are offered.

## 14. MML Investors Services

Contact: www.financialnetwork.com

41%

5%

Asset Mgmt. Fees

Dylan Banionis

310.257.7453

Other

Mutual Funds	18%
Fixed Annuities	1%
Individual Securities	0%
Insurance	7%
Variable Annuities	47%
Real Estate	3%
Alternative Investments	0%
Asset Mgmt. Fees	15%
Other	9%

Number of producing reps 2011	Gross revenue (\$MM) 2011	Gross revenue per rep 2011	Payout percentage 2011	Employees to reps	AUM (\$MM) 2011
4,156	347.4	83,579	86	1:20.9	39,134.0
Specialization					

## **Compliance Support**

Through the firm's intranet site, all reps have on-line access to compliance tools, including policy/procedures manuals, continuing education modules, and an approved communications library.

Bill McCauley 413.744.1332

Deside at Distalle ation

## 15. National Planning Corporation

Product Distribution	
Mutual Funds	17%
Fixed Annuities	2%
Individual Securities	2%
Insurance	1%
Variable Annuities	42%
Real Estate	3%
Alternative Investments	5 1%
Asset Mgmt. Fees	23%
Other	9%
Contact: www.natola	n com

Number of Gross Gross producing revenue revenue Payout Employees AUM (\$MM) reps (\$MM) per rep percentage to 2011 2011 2011 2011 2011 reps 91 1,410 335.9 223,962 1:7 N/A

#### Specialization

Builds and maintains close relationships with advisors, and is dedicated to three core initiatives: technology, advisory service and practice management.

#### Compliance Support

The compliance department is comprised of advertising review, sales supervision, surveillance, licensing and registration, dispute resolution, audit and examination and investment adviser units.

Contact: www.natplan.com John C. Johnson 800.881.7174

## 16. Waddell & Reed

913.236.1403 OR 913.236.1533

roduct Distribution	22%	Number of producing reps	Gross revenue (\$MM)	Gross revenue per rep	Payout percentage	Employees to	AUM (\$MM)
xed Annuities	1%	2011	2011	2011	2011	reps	2011
dividual Securitie	s 1%	1.816	330.7	155.690	72	1:1.8	31,709.
surance	8%			155,090	12	1.1.0	51,707
riable Annuities	22%	Specializatio		wiropmont which	h offers practice	a madal flavibi	lity of an i
eal Estate	0%				rce infrastructur		
ternative Investmen	ts 0%						
sset Mgmt. Fees	46%	Compliance	Support				
ther	0%				e, ensuring that policies, are foll		
ontact: www.joinword Esh and Thon					tomer complair		



## 17. Securian Financial Services

Other

Asset Mgmt. Fees

Product Distribution Mutual Funds

**Fixed Annuities** 

Insurance

**Real Estate** 

Other

Individual Securities

Alternative Investments

Contact: www.nef.com

Variable Annuities

Asset Mgmt. Fees

Alvssa Garrick

800.731.7109

Product DistributionMutual Funds12%Fixed Annuities0%	Number of producing reps 2011	Gross revenue (\$MM) 2011	Gross revenue per rep 2011	Payout percentage 2011	Employees to reps	AUM (\$MM) 2011
Individual Securities 1%	991	282.5	285,100	87	1:9	12.585.5
Insurance 51%			2007.00	0,		12,00010
Variable Annuities 12%	Specializatio	n				
Real Estate 0%	IN A					
Alternative Investments 0%	Compliance	Support				

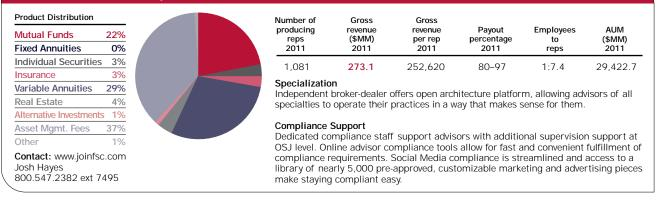
Contact: www.securianfinancial.com Robert Subjects 651.665.5887

Offers compliance training for field principals and advisors, supplies manuals, provides consulting and advertising review. Provides branch inspections, annual compliance requirements disclosure documents along with aAnnual offering Code of Ethics requirements.

18. FSC Securities Corporation

23%

9%



#### 19. New England Securities (Part of the MetLife Broker-Dealer Group)

Number of producing reps 2011	Gross revenue (\$MM) 2011	Gross revenue per rep 2011	Payout percentage 2011	Employees to reps	AUM (\$MM) 2011
1,789	266.6	149,032	82	N/A	15,269.6
Specializatio	on				

#### Specialization includes insurance and annuity strategies, retirement and estate planning, education funding, financial planning, investment and savings solutions, wealth management and advisory services, brokerage services, private wealth solutions, alternative investments.

#### Compliance Support

Offers centralized compliance support, advice, and on-site training to all its registered reps through its ethics and compliance team, which partners with the firm to interpret regulatory requirements, establish work processes, and address compliance issues

turnkey platform for ADV Part 2B brochure maintenance.make staying compliant easy.

20.	ING	Financial	Partners

4%

1%

1%

6%

**49**%

0%

2%

15%

22%

Product Distribution			Number of	Gross	Gross			
Mutual Funds	18%		producing reps	revenue (\$MM)	revenue per rep	Payout percentage	Employees to	AUM (\$MM)
Fixed Annuities	4%		2011	2011	2011	2011	reps	2011
Individual Securities	s 13%		2,506	265.8	106.056	89	1:19	27.244.0
nsurance	4%				100,000	07	1.17	27,244.0
ariable Annuities	29%		Specializatio		nale with the p	ograms, techno	lagy products	and cupport
Real Estate	3%					rotect and enjoy		
Alternative Investment	ts 0%					channels, quality		
Asset Mgmt. Fees	20%		services, bra	nded marketin	g, depth of ING	resources and	field manager	support.
Other	9%		Compliance					
<b>Contact:</b> www.ingfir Bonnie Reed		artners.com	OSJ manager	rs and supervis	ors, home office	npliance suppor e trade review ar as, convenient o	nd advertising r	eview, centra

800.356.2906 ext 86705

SPONSORED BY



## 21. Signator Investors

Mutual Funds	14%
Fixed Annuities	1%
Individual Securities	0%
Insurance	42%
Variable Annuities	29%
Real Estate	0%
Alternative Investments	5 1%
Asset Mgmt. Fees	12%
Other	1%

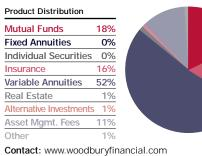
Number of producing reps 2011	Gross revenue (\$MM) 2011	Gross revenue per rep 2011	Payout percentage 2011	Employees to reps	AUM (\$MM) 2011
1,649	257.7	156,305	84	1:9	9,457.5
Specializatior	ו				

#### **Compliance Support**

An educated and knowledgeable staff conducts field exams, reviews advertising, and investigates customer complaints and regulatory inquiries. In addition, the management team is always available to answer any questions.

Contact: www.johnhancockfinancialnetwork.com Julie Clark 617.572.6524

## 22. Woodbury Financial Services



Number of producing reps 2011	Gross revenue (\$MM) 2011	Gross revenue per rep 2011	Payout percentage 2011	Employees to reps	AUM (\$MM) 2011
1,450	253.9	175,106	93	1:7	23,663.8
Specialization					

Provides advanced market support; practice development.

#### **Compliance Support**

Suitability review, correspondence review and personalized advertising review are centralized at the home office. Reps are informed about industry rules and firm procedures through training programs, online procedures manual and weekly emails.

Gary N. Bender 651.702.1800

Product Distribution Mutual Funds

Individual Securities

Variable Annuities

Asset Mgmt. Fees

Alternative Investments

Contact: www.hdvest.com

**Fixed Annuities** 

Insurance

**Real Estate** 

Mark Ellison

800.742.7950

Other

## 23. H.D. Vest Financial Services

30%

0%

4%

3%

20%

0%

0%

33%

10%

Number of producing reps 2011	Gross revenue (\$MM) 2011	Gross revenue per rep 2011	Payout percentage 2011	Employees to reps	AUM (\$MM) 2011
4,701	244.0	51,912	50-90	1:16	27,663.0
Creatializatio	-				

#### Specialization

For more than 25 years, the firm has focused on the tax professionals' unique needs by offering training support and multifaceted solutions to ensure clients' needs are met now and into the future.

#### Compliance Support

Advisors are provided with compliance training and oversight. A compliance officer is assigned to each advisor and visits on a regular schedule. Advisors attend annual compliance training and receive instruction on setting up the required client transaction files. Advisors can contact the compliance department by phone or online submission and get a quick and accurate response.

## 24. SagePoint Financial

oduct Distribution			Number of	Gross	Gross			
lutual Funds	26%		producing reps	revenue (\$MM)	revenue per rep	Payout percentage	Employees to	AUM (\$MM)
ixed Annuities	1%		2011	2011	2011	2011	reps	2011
ndividual Securitie	es 4%		1.551	237.9	153,420	80	1:7.4	25,173.6
nsurance	5%				133,420	00	1.7.4	23,175.0
ariable Annuities	33%		Specializatio		offors complete	ly open archited	turo platform	allowing advi
eal Estate	2%					tices in a way th		
Iternative Investmer	nts 0%							
sset Mgmt. Fees	28%		Compliance					
)ther	1%					ors with addition		
Contact: www.sage	pointfina	ancial.com				s allow for fast a compliance is st		

Jeff Auld 602.744.3120

Number of producing reps 2011	Gross revenue (\$MM) 2011	Gross revenue per rep 2011	Payout percentage 2011	Emplo to rep
1,551	237.9	153,420	80	1:7.

library of nearly 5,000 pre-approved, customizable marketing and advertising pieces make staying compliant easy.



## 25. First Allied Securities

33%

0%

Product Distribution	Number of	Gross	Gross			
Mutual Funds 12%	producing reps	revenue (\$MM)	revenue per rep	Payout percentage	Employees to	AUM (\$MM)
Fixed Annuities 1%	2011	2011	2011	2011	reps	2011
Individual Securities 16%	631	234.9	372,330	88	1:3	23,336,7
Insurance 1%			072,000	00	1.0	20,000.7
Variable Annuities 27%	Specializatio		by investing in ir	stograted wealth	h managamant	solutions
Real Estate 8%			latform that del			
Alternative Investments 2%			ndent advisors			

dedicated to helping independent advisors achieve their individual goals.

#### Compliance Support

Resources in planning, information security, advisory and commissions are offered. Support is given to RIAs and advisors who have a hybrid business model.

Contact: www.firstallied.com Matthew Bassuk 800.336.8842

Asset Mgmt. Fees

Other

## 26. Princor Financial Services Corporation

Product Distribution	
Mutual Funds	58%
Fixed Annuities	0%
Individual Securities	2%
Insurance	8%
Variable Annuities	20%
Real Estate	0%
Alternative Investments	0%
Asset Mgmt. Fees	0%
Other	12%
Contact: www.princo Mark Nordman	
888.774.6267 ext. 2	0729

Product Distribution Mutual Funds

Individual Securities

Variable Annuities

Asset Mgmt. Fees

800.245.4732

Alternative Investments

**Fixed Annuities** 

Insurance

**Real Estate** 

Other



Number of producing reps 2011	Gross revenue (\$MM) 2011	Gross revenue per rep 2011	Payout percentage 2011	Employees to reps	AUM (\$MM) 2011
2,014	229.4	113,878	45-85	1:24	18,126.3

#### Specialization

A member provides registered reps and investment advisor representatives with a wide range of products and services designed to help individuals, groups, and businesses achieve their financial goals.

#### **Compliance Support**

OSJ duties are handled by the home office. Regional compliance officers support the field offices and representatives.

## 27. INVEST Financial Corporation

18%

5%

7%

1%

35%

3%

2%

17%

12%

Contact: www.investfinancial.com

Business Development Team

Number of producing reps 2011	Gross revenue (\$MM) 2011	Gross revenue per rep 2011	Payout percentage 2011	Employees to reps	AUM (\$MM) 2011
1,157	217.3	149,055	89	1:6	N/A

#### Specialization

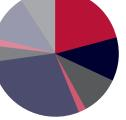
Offers a full-service, multi-channel broker/dealer. INVEST prides itself on its commitment to provide financial advisors with the essential tools, products, practice management support, resources and technology to service their clients effectively.

#### Compliance Support

Support the interests of its reps by offering a comprehensive business continuity plan, regular communications to the field, quick turnaround of advertising and sales literature review, annual branch exams, Web-based continuing education, and online compliance manuals and guides.

## 28. PrimeVest Financial Services (A Cetera Company)

Product Distribution		
Mutual Funds	21%	
Fixed Annuities	11%	
Individual Securities	5 10%	
Insurance	2%	
Variable Annuities	<b>29</b> %	
Real Estate	4%	
Alternative Investment	s 2%	
Asset Mgmt. Fees	12%	
Other	9%	



Number of producing reps 2011	Gross revenue (\$MM) 2011	Gross revenue per rep 2011	Payout percentage 2011	Employees to reps	AUM (\$MM) 2011
1,413	172.5	101,409	N/A	1:2.75	801.5

#### Specialization

As specialists in serving banks, credit unions and their advisors, PrimeVest Financial brings a level of understanding and respect for the clients' unique cultures.

#### **Compliance Support**

The compliance structure is designed to comply with all applicable banking and credit union laws and regulations. An experienced staff partners with reps to monitor the regulatory environment, rule changes and promote best practices in compliance and risk management. Nationwide meetings, compliance alerts, and a proprietary CE program are also offered.

Contact: www.primevest.com
Sean Casey
770.792.7903



## 29. Multi-Financial Securities Corporation (A Cetera Company)

Product Distribution	Number of	Gross	Gross						
Mutual Funds17%Fixed Annuities0%	producing reps 2011	revenue (\$MM) 2011	revenue per rep 2011	Payout percentage 2011	Employees to reps	AUM (\$MM) 2011			
Individual Securities 3%	824	164.4	183,137	80-95	1:2.2	3,507.7			
Insurance5%Variable Annuities26%	Specialization Focuses on helping independent entrepreneurial advisors build stronger client relation-								
Real Estate 5%			sses. The consu						
Alternative Investments 3%	determine wh	nat tools and p	ractice develop	ment support is	needed to grow	<i>w</i> businesses			

Other 5% Contact: www.multifinancial.com Jay Vinson

Asset Mgmt. Fees

720.509.2447

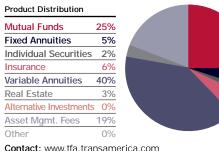


#### **Compliance Support**

Staff partners with reps to monitor the regulatory environment, rule changes and promote best practices in compliance and risk management. Nationwide meetings, compliance alerts, and a proprietary CE program are offered

### 30. Transamerica Financial Advisors

36%



15%

2%

2%

2%

41%

3%

2%

24%

9%

Number of Gross Gross producing revenue revenue Payout percentage Employees AUM (\$MM) (\$MM) per rep reps to 2011 2011 2011 2011 2011 reps 1,367 158.9 116,248 up to 90 N/A 19,000.0 Specialization

A full service broker dealer offering a product platform including mutual funds, insurance, variable annuities, LP's, individual securities and fee products.

#### **Compliance Support**

Provides guidance and support to ensure advisors are compliant within our evolving and tightly regulated industry. Services include regulatory oversight, RIA compliance, customer complaint handling, and surveillance monitoring.

Contact: www.tfa.transamerica.com Tiffany Taylor 800.742.9984

#### 31. SII Investments

Product Distribution Mutual Funds

**Fixed Annuities** 

Insurance

**Real Estate** 

Other

Individual Securities

Alternative Investments

Variable Annuities

Asset Mgmt. Fees

Steve Van Domelen

Number of producing reps 2011	Gross revenue (\$MM) 2011	Gross revenue per rep 2011	Payout percentage 2011	Employees to reps	AUM (\$MM) 2011
568	151.2	248,231	91	1:7	N/A

#### Specialization

Feedback is solicited from reps on nearly every aspect of the operation. A state-of-theart advisory platform is provided that gives advisors access to three distinct solutions for managing client assets.

#### Compliance Support

Technology automates compliance checks, disclosures and blotters at a transactional level, and the due diligence team maintains approved product lists. An investment advisory compliance department focuses on the unique aspects of IA suitability.

800.426.5975 ext 32699	

Contact: www.sijonline.com

## 32. Park Avenue Securities

	<mark>6%</mark> 0%		Number of producing reps 2011	Gross revenue (\$MM) 2011	Gross revenue per rep 2011	Payout percentage 2011	Employees to reps	AUM (\$MM) 2011
	2%		2,188	140.3	64,112	up to 85	1:19	15,310.2
Insurance	2%		Specializatio	-				
Variable Annuities 4	9%				ar dealer and re	egistered investr	ment adviser	A full array of
Real Estate	0%					mutual funds, v		
Alternative Investments	0%					ds, and option)		
Asset Mgmt. Fees 2	23%			_				
Other	8%		Compliance					
Contact: www.guardiar	nlife.c	om		as well as local	field compliar	ered through a nce officers who	provide direc	tion and guid

Jill Cooley 212.919.3472

## ance on an ongoing basis. This is accomplished through training, support, meetings, and access to various technology tools.



## 33. Cadaret, Grant & Company

21%

6%

Autual Funds     33%       Fixed Annuities     1%		Number of producing reps 2011	Gross revenue (\$MM) 2011	Gross revenue per rep 2011	Payout percentage 2011	Employees to reps	AUM (\$MM) 2011	
ndividual Securities 6%		804	135.1	168.035	90	1:8	2,548,1	
Insurance1%Variable Annuities31%	Specializes in serving independent advisors with exceptional customer service. The							
eal Estate 1% Iternative Investments 0%			stability offere	ed are necessar				

## achieve success.

Compliance Support

The compliance department is a partner and counselor to help advisors remain compliant in a highly-regulated industry. They provide guidance and advice regarding how various rules and regulations apply to each advisor's unique businessmonitoring and protecting advisors' interests and working proactively to avoid potential matters of confusion.

## 34. NEXT Financial Group

Contact: www.cadaretgrant.com

Cadaret, Grant Recruiting

Asset Mgmt. Fees

800.288.8601

Other

Product Distribution	Number of	Gross	Gross			
Mutual Funds 19%	producing reps	revenue (\$MM)	revenue per rep	Payout percentage	Employees to	AUM (\$MM)
Fixed Annuities 3%	2011	2011	2011	2011	reps	2011
Individual Securities 9%	810	125.1	154.000	89	1:6.53	14.172.0
Insurance 2%			101,000	07	110100	11,172.0
Variable Annuities 36%	Specializatio		Owned firm and	t builds equity	in its rons pra	octicos
Real Estate 2%			ial investment			
Alternative Investments 2%	port and ser					5 1

#### Compliance Support

Compliance is fundamental to serving not only the investing public but the needs of the reps. NEXT Compliance is committed to providing quick, user friendly service focused on finding effective and compliant solutions to the business needs of reps.

Contact: www.nextfinancial.com Barry Knight 877.876.6398

Asset Mgmt. Fees

503 414 7400

Other

## 35. M Holdings Securities

27%

0%

Product Distribution Mutual Funds	4%	Number of producing reps	Gross revenue (\$MM)	Gross revenue per rep	Payout percentage	Employees to	AUM (\$MM)
Fixed Annuities	0%	2011	2011	2011	2011	reps	2011
Individual Securities	5 1%	503	123.5	245,484	96	1:10	24,164,8
Insurance	77%			240,404	70	1.10	24,104.0
Variable Annuities	12%	Specialization				!	
Real Estate	0%				dependently ow umulation and		
Alternative Investment	s 0%				nd Fortune 100		
Asset Mgmt. Fees	6%				steredinvestme		
Other	0%			ices platforms,	products and te	echnology solu	tions.
Contact: www.mfin. Connie Morrison	com		eps to provide		npliance suppor		

cations, educational webcasts, web-based CE programs with tracking functionality, web-based compliance manuals and timely advertising and sales literature review.

## 36. Ameritas Investment Corporation

Mutual Funds	<b>19</b> %
Fixed Annuities	0%
Individual Securities	s 6%
Insurance	0%
Variable Annuities	32%
Real Estate	0%
Alternative Investment	ts 0%
Asset Mgmt. Fees	20%
Other	23%

Number of producing reps 2011	Gross revenue (\$MM) 2011	Gross revenue per rep 2011	Payout percentage 2011	Employees to reps	AUM (\$MM) 2011
1,312	120.6	92,000	82	1:10	2,563.0

#### Specialization

Employs a proprietary fixed income unit that focuses mostly on public finance through individual municipal underwriting and distribution mostly in the state of Nebraska.

#### **Compliance Support**

Provides support for all three main lines of business which are broker/dealer, investment advisory and capital markets. Compliance manuals, business forms, advertising and office inspections are core to the support provided.

Contact: www.aicinvest.com Wendell Hutsell 800.335.9858



#### 37. Walnut Street Securities (A Part of MetLife Broker-Dealer Group)

Product Distribution			Number of	Gross	Gross				
Mutual Funds Fixed Annuities	<mark>7%</mark> 0%		producing reps 2011	revenue (\$MM) 2011	revenue per rep 2011	Payout percentage 2011	Employees to reps	AUM (\$MM) 2011	
Individual Securities	2%		606	113.6	187,487	94	N/A	16,482.5	
Insurance	3%				10//10/			10,10210	
Variable Annuities	35%	Specialization Understands business is about building relationships. They recognize and honor the							
Real Estate	0%			fidence placed	in the compan				

#### Compliance Support

Provides regional compliance model which ensures that all registered representatives have support and guidance to conduct their day-to-day business. Including advertising and sales material review, investment advisory issues and sales support.

Contact: www.walnutstreet.com Craig Markham 877.WALNUT1


22%

30%

Asset Mgmt. Fees

Other

## 38. American Portfolios Financial Services



### 39. Lincoln Investment Planning

Mutual Funds	32%
Fixed Annuities	4%
Individual Securities	1%
Insurance	1%
Variable Annuities	31%
Real Estate	0%
Alternative Investments	<b>0</b> %
Asset Mgmt. Fees	30%
Other	1%
Contact: www.lincolr Ed Forst 215.881.4553	ninves

Number of producing reps 2011	Gross revenue (\$MM) 2011	Gross revenue per rep 2011	Payout percentage 2011	Employees to reps	AUM (\$MM) 2011
645	106.5	134,105	Varies	N/A	11,103.9

#### Specialization

A full-service broker-dealer and leading provider of guality investment and retirement products and services to over 2,950 school districts, universities, hospitals and other non-profit and community-based organizations.

#### Compliance Support

Offers assistance in transitioning new reps, and the training of assistants as well as supervisors. Advisors have a direct line to the compliance staff for consultation and guidance in regards to securities, insurance and advisory products and services.

## 40. Genworth Financial Investment Services

Product Distribution		
Mutual Funds	34%	
Fixed Annuities	2%	
Individual Securities	2%	
Insurance	5%	
Variable Annuities	13%	
Real Estate	2%	
Alternative Investments	<b>0</b> %	
Asset Mgmt. Fees	37%	
Other	5%	



Contact: www.genworthfinancialsecurities.com Patty Ahern 847.330.7935

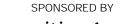
Number of producing reps 2011	Gross revenue (\$MM) 2011	Gross revenue per rep 2011	Payout percentage 2011	Employees to reps	AUM (\$MM) 2011
1,662	105.7	63,500	80	1:17	14,124.0

#### Specialization

Specialize in helping tax and accounting professionals successfully integrate wealth management into their practices.


#### Compliance Support

Support includes assisting with branch exam preparation and annual compliance training. Office setup, registration and licensing, and review of client investment activity are also offered.





## 41. ProEquities



## 42. Triad Advisors

Product Distribution		Number of	Gross	Gross			
Mutual Funds	<b>9</b> %	producing reps	revenue (\$MM)	revenue per rep	Payout percentage	Employees to	AUM (\$MM)
Fixed Annuities	0%	2011	2011	2011	2011	reps	2011
Individual Securities	5 4%	491	104.3	212,444	90	1:10	13.800.0
Insurance	2%			212,111	,0	1.10	10,000.0
Variable Annuities	14%	Specializatio		roker-dealer so	lutions for byb		incontion
Real Estate	0%			products and			
Alternative Investment	s 9%	hybrid mode					1 3
Asset Mgmt. Fees	56%	0	<b>.</b>				

#### Compliance Support

Believes in a pro-business, common-sense approach to helping advisors navigate the ever-changing compliance and regulatory landscape. Resources and support tools are provided to help advisors manage their separate RIA business, including ADV guidance, audit support and E&O coverage for the RIA.

Contact: www.triad-advisors.com Nate Stibbs 800.720.4003

Other

## 43. Securities Service Network

6%

Mutual Funds	18%
Fixed Annuities	2%
Individual Securities	4%
Insurance	0%
Variable Annuities	37%
Real Estate	3%
Alternative Investments	<b>0</b> %
Asset Mgmt. Fees	36%
Other	0%

Number of producing reps 2011	Gross revenue (\$MM) 2011	Gross revenue per rep 2011	Payout percentage 2011	Employees to reps	AUM (\$MM) 2011
424	92.5	218,082	95	1:7.5	11,956.8
Specializatio	n				

N/A

#### Compliance Support

Team is dedicated to finding solutions to meet advisors' needs. Online tracking of all continuing education and licensing requirements is provided and advisors are kept up-to-date on regulatory changes.

Contact: www.joinssnetwork.com Michael Neubeck 866.218.0452

## 44. Centaurus Financial

800.880.4234

Mutual Funds	10%	Number of producing reps	Gross revenue (\$MM)	Gross revenue per rep	Payout percentage	Employees to	AUM (\$MM)
ixed Annuities	12%	2011	2011	2011	2011	reps	2011
ndividual Securitie	s 1%	652	90.0	136.872	90	1:13	1.350.0
nsurance	6%			100,072	70	1.15	1,000.0
ariable Annuities	35%	Supporting of		financial planni	na practicos of	our roprosonta	tivos
Real Estate	11%	Supporting G	omprenensive		ng practices of	our representa	uves.
Iternative Investmen	ts 5%	Compliance	Support				
Asset Mgmt. Fees	20%			nediate compre			
Other	0%		essional adver petency for co	tising drafting h		any training the	at create c



## 45. Geneos Wealth Management

3%

4%

47%

3%

Real Estate

Other

Alternative Investments

Asset Mgmt. Fees

Product DistributionMutual Funds11%Fixed Annuities1%	Number of producing reps 2011	Gross revenue (\$MM) 2011	Gross revenue per rep 2011	Payout percentage 2011	Employees to reps	AUM (\$MM) 2011
Individual Securities 2%	252	83.7	332,006	91	1:5.6	8,436.0
Insurance1%Variable Annuities28%	Specializatio		dont brokor do	aler with a narr	w focus and b	isinoss

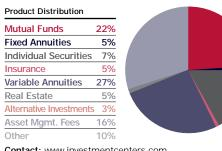
with a narrow focus and busine model that caters to experienced, succesfull advisors.

#### Compliance Support

Department is comprised of industry veterans who know the independent broker dealer space and how to work with advisors instead of against them. All rules and regulations are complied with in the most efficient manner possible.

#### Contact: www.geneoswealth.com Rvan W. Diachok 888.812.5043 ext 115

## Investment Center of America



Number of producing reps 2011	Gross revenue (\$MM) 2011	Gross revenue per rep 2011	Payout percentage 2011	Employees to reps	AUM (\$MM) 2011
320	83.3	228,863	90	1:4	N/A

Specialization

Provides a holistic, needs-based financial planning approach to helping advisors serve their current and prospective clients' financial goals.

#### Compliance Support

Offers a full-service practice management program that includes extensive compliance support. The key to compliance is education, and the compliance team provides ICA advisors with high-quality, ongoing educational resources.

Contact: www.investmentcenters.com Charlotte Aldinger 800.325.8014

Product Distribution Mutual Funds

Variable Annuities

Asset Mgmt. Fees

Alternative Investments

Individual Securities 15%

**Fixed Annuities** 

Insurance

**Real Estate** 

Other

## 47. Investors Capital Corporation

18%

2%

0%

34%

2%

3%

20%

6%

,	producing	revenue	revenue	Payout	Employees	AUM
	reps	(\$MM)	per rep	percentage	to	(\$MM)
	2011	2011	2011	2011	reps	2011
	495	83.1	168,000	80	1:6	7,000.0

#### Specialization

Company is publicly traded, advisor-client-staff-owned, independent broker/dealer specializing in offering advisors practice management consulting services paired with proprietary/third-party technological solutions/support.

#### **Compliance Support**

A full-serviced compliance staff is in place to assist with questions or issues.

Contact: www.investorscapital.com Doug Wallace 781.477.4739

## 48. Sigma Financial Corporation

Nutual Funds	20%	
Fixed Annuities	0%	
Individual Securities	7%	
Insurance	12%	
Variable Annuities	28%	
Real Estate	0%	
Alternative Investments	5%	
Asset Mgmt. Fees	27%	
Other	1%	
Contact: www.sigma	financ	ial.com
Ionnifor Recorolla	mano	lanoonn

1	evenue	revenue	Payout	Employees	AUM
	(\$MM)	per rep	percentage	to	(\$MM)
	2011	2011	2011	reps	2011
610	74.2	112,700	80	1:6	7,453.6

#### Specialization

Reps are assisted in developing comprehensive investment and financial plans tailored o clients' goals. This is realized by delivering advisors an ever-evolving platform that ntegrates complete financial planning, office adminstration, practice management, and extensive training.

#### Compliance Support

Staff offers direct sale compliance reviews completed within an hour through E-Sale Submission System. Advertising approvals are completed within 5 business days. Branch office audits are conveniently scheduled. Numerous free offerings to obtain Firm Element CE. Compliance staff consists of licensed individuals.

Jennifer Bacarella 734.663.1611

AUM


(\$MM)

2011

4,000.0



### 49. J.P. Turner & Company



#### **Compliance Support**

Turn-key support service is offered and a compliance department that focuses on educating the rep base to help them build thriving, compliant businesses.

#### Contact: www.jpturner.com Al Pierantozzi 800.793.2675

Other

## 50. Summit Brokerage Services

23%



,	

Number of producing reps 2011	Gross revenue (\$MM) 2011	Gross revenue per rep 2011	Payout percentage 2011	Employees to reps	AUM (\$MM) 2011
330	70.0	213,000	90	1:6	7,500.0
Specializatio	n				

Unparalleled service and ownership in the firm.

#### **Compliance Support**

The highest levels of compliance is offered along with a consultative and proactive approach to brokerage and advisory compliance. The practice satisfies regulatory requirements as well as protects their business against potential customer claims.

Vincent Chiera 800.354.5528

## 51. Questar Capital Corporation

Product Distribution		
Mutual Funds	16%	
Fixed Annuities	34%	
Individual Securities	3%	
Insurance	1%	
Variable Annuities	<b>29</b> %	
Real Estate	3%	
Alternative Investments	1%	
Asset Mgmt. Fees	9%	
Other	4%	
Contact: www.questa	arcapi	tal.com

Number of producing reps 2011	Gross revenue (\$MM) 2011	Gross revenue per rep 2011	Payout percentage 2011	Employees to reps	AUM (\$MM) 2011
600	70.0	120,000	90	1:8	1,626.4

#### Specialization

Provides independent representatives the ideal balance of financial strength, platform and the ability to run their business, their way. QCC is a company of Allianz and is affiliated with Pimco, Allianz Global Investors, Fireman's Fund, and Oppenheimer Capital.

#### Compliance Support

Offers both internal and external marketing tools that are pre-approved by compliance to make the representative's job easier. Electronic submittal of marketing requests, paperwork, and on-line continuing education are inclusive with affiliation.

E 0	I see a second second second
トノ	Investacorp
JZ.	mestacorp

Alex Barned

888 446 5872

oduct Distribution	28%		Number of producing reps	Gross revenue (\$MM)	Gross revenue per rep	Payout percentage	Employees to	AUM (\$MM)
ixed Annuities	0%		2011	2011	2011	2011	reps	2011
ndividual Securities	s 8%		454	66.7	147,000	85	1:6	7,910.0
nsurance	3%			00.7	147,000	05	1.0	7,910.0
ariable Annuities	30%		Specialization					
Real Estate	2%		N/A					
Iternative Investment	ts 5%		Compliance Su	ipport				
Asset Mgmt. Fees	20%		Investalink is t					
Other	4%		workstation. In					
Contact: www.inves Brian Kovener	tacorp.c	om	ments for mult commissions t and other feat	racking, co				

Brian Kovener 786.350.1884



## 53. United Planners Financial Services

Product DistributionMutual Funds12%Fixed Annuities1%	Number of producing reps 2011	Gross revenue (\$MM) 2011	Gross revenue per rep 2011	Payout percentage 2011	Employees to reps	AUM (\$MM) 2011
Individual Securities 9%	389	65.5	200,000	90	1:7	2,545.0
Insurance3%Variable Annuities31%Real Estate2%		among the mo	ost favored offer t planning and h			

#### Compliance Support

Department ensures compliance with the various regulatory agencies and policies and procedures. Performs branch office audits, advertising review, surveillance, outside business activity review, the design and implementation of the continuing education program, handling of customer complaints, and the pre-hire review.

Contact: www.JoinUnitedPlanners.com Sheila Cuffari-Agasi 800.966.8737 ext 240

Alternative Investments 2%

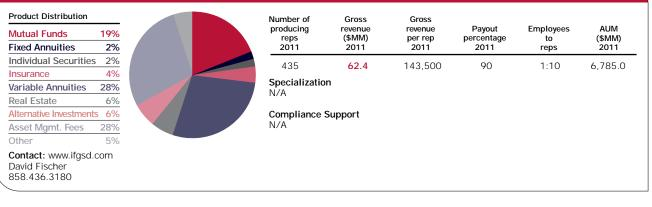
Asset Mgmt. Fees

Other

## 54. Independent Financial Group

35%

5%



## 55. Berthel Fisher & Company Financial Services

Product Distribution Autual Funds	5%	Number of producing reps	Gross revenue (\$MM)	Gross revenue per rep	Payout percentage	Employees to	AUM (\$MM)
Fixed Annuities	1%	2011	2011	2011	2011	reps	2011
Individual Securities	15%	332	54.7	164,715	85	1:4	1.200.0
Insurance	1%			104,715	05	1.4	1,200.0
Variable Annuities	17%	Specializatio					
Real Estate	14%				client needs. The access to hundr		
Alternative Investments	6%				set managemen		nanagors with
Asset Mgmt. Fees	33%						
Other	8%	Compliance					
Contact: www.berthe Shelli Brady 800.356.5234			ies. Goals help		ng in complianc esses and provi		

## 56. The O.N. Equity Sales Company

Product Distribution			Number of	Gross	Gross			
Mutual Funds	<b>26%</b>		producing reps	revenue (\$MM)	revenue per rep	Payout percentage	Employees to	AUM (\$MM)
Fixed Annuities	0%		2011	2011	2011	2011	reps	2011
Individual Securities	3%		726	49.5	68,137	82	1:4.3	6.321.5
Insurance	1%				00,107	02	1.4.5	0,521.5
Variable Annuities	5 <b>9</b> %		Specializatio		full convico p	latform that pr	ovidos a groat	fit for rop
Real Estate	6%					orehensive proc		
Alternative Investment	s 0%					unique level of		
Asset Mgmt. Fees	5%		for represent					
Other	0%		Compliance					
Contact: www.onesc Barbara Turner 513.794.6794	:o1.com	1	regulatory tra tance as well	aining, 24-hour as guidance o	r turnaround or n outside busir	ith OSJ and bra n advertising re ness activity. Al: gh web-based tr	view, on-site au so provides eas	idit assis-



## 57. Tower Square Securities (Part of the MetLife Broker-Dealer Group)

Product Distribution	Number of	Gross	Gross			
Mutual Funds 6%	producing reps	revenue (\$MM)	revenue per rep	Payout percentage	Employees to	AUM (\$MM)
Fixed Annuities 0%	2011	2011	2011	2011	reps	2011
Individual Securities 1%	306	48.9	159.889	94	N/A	6.671.7
Insurance 5%			139,009	24	N/A	0,071.7
Variable Annuities 51%	Specializatio		is about buildi	na rolationching	- Working coll	aborativoly
Real Estate 0%			ensure that part			
Alternative Investments 1%	service is a c		filouro triat pur		e receive a riigi	
Asset Mgmt. Fees 14%	Compliance	<b>.</b>				

#### **Compliance Support**

A regional compliance model offers advertising and sales material review, investment advisory issues, sales practices, suitability, record keeping, branch office supervision, disclosure procedures, continuing education and compliance procedures.

#### Contact: www.towersquare.com Craig Markham 800.842.3732

22%

Other

## 58. PlanMember Securities Corporation

Product Distribution			Number of	Gross	Gross			
Mutual Funds	21%		producing reps	revenue (\$MM)	revenue per rep	Payout percentage	Employees to	AUM (\$MM)
Fixed Annuities	3%		2011	2011	2011	2011	reps	2011
Individual Securiti	es 2%		372	48.7	117,360	90	1:4	2,281.5
Insurance	5%				117,500	70	1.4	2,201.3
Variable Annuities	25%		Specializatio		irement plan pr	ograms includi		tiromont
Real Estate	1%				specifically for			
Alternative Investme	nts 0%				investment and			
Asset Mgmt. Fees	43%		planning syst					
Other	0%		Compliance		f			
Contact: www.Join Alison Hansen 800.874.6910 ext		iber.com	materials and	d other items, s. Many OSJ di	cess for approv performing all uties are perfor	principal review	vs in-house with	h quick tur

## 59. The Investment Center

Product Distribution		Number of	Gross	Gross			
Mutual Funds	24%	producing reps	revenue (\$MM)	revenue per rep	Payout percentage	Employees to	AUM (\$MM)
Fixed Annuities	1%	2011	2011	2011	2011	reps	2011
Individual Securities	s 17%	281	48.0	170.830	90	1:13	5,200.0
Insurance	1%			170,030	70	1.15	5,200.0
Variable Annuities	26%	Specializatio		ag adga tachna	logy and a com	prehensive suit	to of
Real Estate	1%					ete financial adv	
Alternative Investment	ts 0%					inaged fee-base	
Asset Mgmt. Fees	30%					retirement plan	is that
Other	0%	include open Compliance		101k platforms.			

Contact: www.investmentctr.com James Zerweck 800.345.8041

## 60. J.W. Cole Financial

Product Distribution Mutual Funds Fixed Annuities 12%		Number of producing reps 2011	Gross revenue (\$MM) 2011	Gross revenue per rep 2011	Payout percentage 2011	Employees to reps	AUM (\$MM) 2011
Individual Securities 2%		275	46.9	170.418	90	1:10	4,967,6
Insurance 6%							.,
Variable Annuities 36%		Specialization		with advisors of	the highest au	ulity and of up	most intog
Real Estate 1%				listic planning e			
Alternative Investments 1%			d services avai			provide chema	with best
Asset Mgmt. Fees 30%							
Other 0%		Compliance		its registered r	oprocontativos	from all the ric	ke that oveic
Contact: www.ioiniw-cole.c	om		allenging envir		epresentatives	nom an the ris	

w.joinjw-cole.com John Carlson 866.592.6531

in todays challenging environment.

Provides reps with a full-service team that keeps current with an ever changing

to provide a wide group of investment products and services.

regulatory environment. This allows reps to remain highly confident in their abilities

## 61. Kovack Securities

Product Distribution	Number of	Gross	Gross			
Mutual Funds 15%	producing reps	revenue (\$MM)	revenue per rep	Payout percentage	Employees to	AUM (\$MM)
Fixed Annuities 2%	2011	2011	2011	2011	reps	2011
Individual Securities 38%	287	35.9	124.590	90	1:7	3,720.0
Insurance 5%			124,590	70	1.7	3,720.0
Variable Annuities 15%	Specialization		ariety of genera	al socuritios wit	h a primary for	sus on Advi
Real Estate 5%			hitecture and in			
Alternative Investments 1%			tional Financial			

Other 0% Contact: www.joinksi.com Carlo A. Bidone 866.564.6574

Asset Mgmt. Fees

**Compliance Support** N/A

## 62. Sammons Securities Company

19%

oduct Distribution		Number of producing	Gross	Gross	Payout	Employees	AUM
tual Funds	22%	reps	(\$MM)	per rep	percentage	to	(\$MM)
ed Annuities	0%	2011	2011	2011	2011	reps	2011
dividual Securities	4%	462	35.0	75.803	82	1:4.7	N/A
urance	1 <b>9</b> %			73,003	02	1.4.7	11774
iable Annuities	45%	Specializatio		o brokor doalo	er, privately owr	od not public	ally tradec
I Estate	0%				ings pressure.		
rnative Investment	s <b>9</b> %				e offered along		
et Mgmt. Fees	0%	support expe	erience.				
r	1%	Compliance	Support				
<b>ntact:</b> www.joinss n White 6.520.6869	c.com		jistered reps ar for advertising		o-actively and re offered. Office		

## 63. Crown Capital Securities

Product Distribution		
Mutual Funds	21%	
Fixed Annuities	1%	
Individual Securities	8%	
Insurance	0%	
Variable Annuities	36%	
Real Estate	5%	
Alternative Investments	5 4%	
Asset Mgmt. Fees	24%	
Other	1%	
Contact: www.crown	capita	lsecurities.com

Number of producing reps 2011	Gross revenue (\$MM) 2011	Gross revenue per rep 2011	Payout percentage 2011	Employees to reps	AUM (\$MM) 2011
310	33.8	108,880	92	1:12.4	780.5
Specialization	ı				

with the tools and flexibility to develop their own areas of specialization.

A full service broker dealer specializing in meeting the individual financial goals and objectives of it's clients.

#### **Compliance Support**

Support and guidance to the sales force encourages them to be successful as independent, entrepreneurial minded reps while maintaining strict compliance with all applicable securities laws.

15%

2%

Darol K. Paulsen 800.803.8886

Asset Mgmt. Fees

Other

64. LaSalle St. Sec	curities						
Product DistributionMutual Funds44%Fixed Annuities2%		Number of producing reps 2011	Gross revenue (\$MM) 2011	Gross revenue per rep 2011	Payout percentage 2011	Employees to reps	AUM (\$MM) 2011
Individual Securities 23%		290	32.0	110,000	90	1:10	4,250.0
Insurance         0%           Variable Annuities         14%           Real Estate         0%           Alternative Investments         0%			ohy is simple, pecific busines	we work to ma ss model and r			

Compliance Support Dedicated to providing timely assistance with any number of issues including: assistance with account reviews, OSJ supervisory activities, audits, sales practices issues, recording keeping requirements, marketing, and advertising.

Contact: www.joinlasallest.com Todd Morgan 800.777.7865 ext 0416



#### 65. Harbour Investments

Mutual Funds	27%		produci reps
Fixed Annuities	7%		2011
Individual Securities	s 13%		192
Insurance	1%		
Variable Annuities	33%		Specia Establi
Real Estate	1%		progra
Alternative Investment	ts 0%		differer
Asset Mgmt. Fees	17%		
Other	1%		Compli
Contact: www.barbo	ouriny c	om	Throug

Number of producing reps 2011	Gross revenue (\$MM) 2011	Gross revenue per rep 2011	Payout percentage 2011	Employees to reps	AUM (\$MM) 2011
192	27.9	145,000	90	9:1	4,800.0
Specializatio		their business	os to the port	lovel through t	raining

ished reps can take their businesses to the next level through training ims and sales and strategies teams. The rep base is diverse in many nt specialties.

#### liance Support

h electronic submissions, advertisements and sales literature is approved in 24 hours. Annual audits consist of not only reviewing books, but training staff to be more efficient and confident in programs.

Contact: www.harbourinv.com Carina Saunders 608.662.6100

## 66. cfd Investments

Product Distribution **Mutual Funds** 

Individual Securities

Variable Annuities

Asset Mgmt. Fees

Other

**Fixed Annuities** 

Insurance

Real Estate

Number of producing reps 2011	Gross revenue (\$MM) 2011	Gross revenue per rep 2011	Payout percentage 2011	Employees to reps	AUM (\$MM) 2011
167	20.2	121,000	90	1:5.5	1,800.0
Specializatio	'n				

The firm focuses on financial planning when serving clients. Product is only introduced after a client goes through the planning process or a modular plan.

#### **Compliance Support**

Former FINRA and former state regulator are a part of the compliance team. Both offer expertise in helping advisers.

Other 1% Contact: www.joincfd.com Brent Owens 800.745.7776

Alternative Investments 0%

## 67. Wall Street Financial Group

8%

20%

10%

3%

5%

1%

30%

30%

roduct Distribution	Number of	Gross	Gross			
Autual Funds 25%	producing reps	revenue (\$MM)	revenue per rep	Payout percentage	Employees to	AUM (\$MM)
Fixed Annuities 0%	2011	2011	2011	2011	reps	2011
Individual Securities 2%	152	18.6	122.629	90	1:8	2.394.0
nsurance 1%			122,027	70	1.0	2,374.0
/ariable Annuities 34%	Specializatio		arlaton, produc	t platform is a	fforod which oo	
Real Estate 1%			prietary product internationally			
Alternative Investments 1%			presented the o			
Asset Mgmt. Fees 28%	professions i	ncluding athle	etes and entert	ainers.		

## Compliance Support

The compliance team provides product training, sales supervision, and continuing education. Marketing is facilitated through compliance-friendly website providers and other marketing venues such as newsletters, articles, etc. An email monitoring systemis proveded for OSJ offices to streamline oversight.

Contact: www.wsfg.com Joe Richard 800.836.4652

Asset Mgmt. Fees

## 68. Signal Securities

roduct Distribution	21%	Number of producing reps	Gross revenue (\$MM)	Gross revenue per rep	Payout percentage	Employees to	AUM (\$MM)
ixed Annuities	5%	2011	2011	2011	2011	reps	2011
ndividual Securitie	es 10%	65	5.0	77.000	85	1:5	755.0
nsurance	5%			11,000	05	1.5	755.0
ariable Annuities	15%	Specialization		io asset alloca	tion and retir	ement/estate p	Janning
Real Estate	5%		inning, por tio	10 23361 211002	nion, and retire	ement/estate p	nanning.
Alternative Investmer	nts 2%	Compliance	Support				
Asset Mgmt. Fees	32%					oval on advertis	sing. Com
Other	5%	ance is a cul	ture of partner	ship with a fair	minded appro	ach to issues.	

Jerry Singleton 817.877.4256 ext 202



#### 69. brokersXpress Product Distribution Number of Gross Gross producing revenue (\$MM) revenue Payout Employees AUM (\$MM) **Mutual Funds** 10% reps per rep percentage to 2011 2011 **Fixed Annuities** 1% 2011 2011 2011 reps Individual Securities 25% 95 150 N/A N/A N/A N/A Insurance 0% Specialization Variable Annuities 3% Provides at no cost a 100% web-based platform which allows a rep to manage 1% Real Estate their business entirely online. Alternative Investments 0% Compliance Support Asset Mgmt. Fees 0% Serving as the OSJ for reps and advisors in single or two person offices. Branch Other 60% audits and consults are conducted with reps to assist in maintaining a compliant Contact: www.brokersxpress.com office structure. Joel M Triemstra 312.267.6730

© Copyright 2012 by Charter Financial Publishing Network, Inc. Reproduction, photocopying or incorporation into any information-retrieval system for external or internal use is prohibited unless permission is obtained beforehand from the publisher in each case for a specific article.