PRESENTED BY







fa-mag.com

pw-mag.com

etf-mag.com





PERFORMANCE



ROBO GLOBAL® ROBOTICS AND AUTOMATION INDEX



*The ROBO Global Robotics & Automation Index launched on August 2, 2013. Performance prior to that date is simulated returns.

Data: Bloomberg, Sept 30, 2017

AGENDA

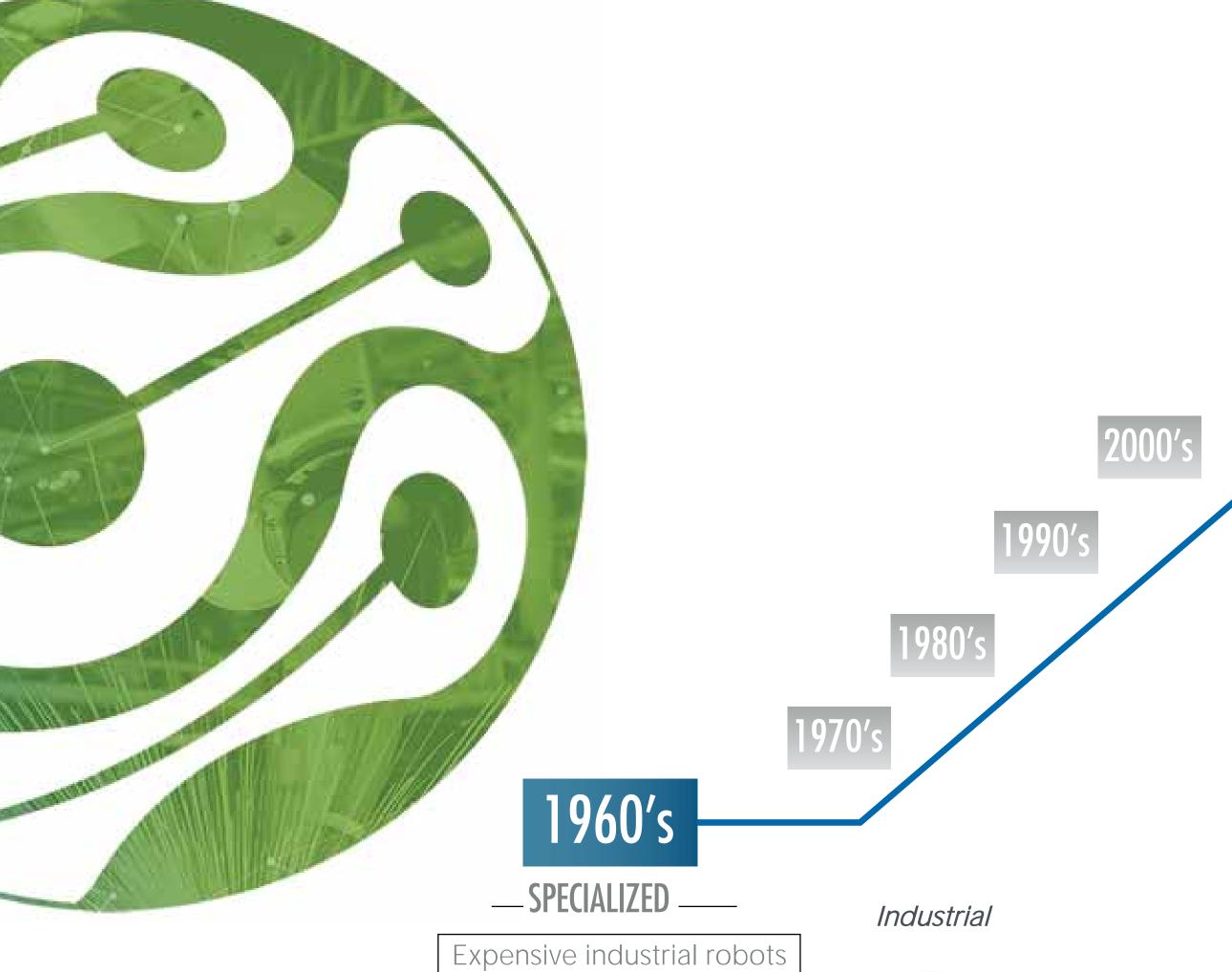
ROBOTICS, AUTOMATION & ARTIFICIAL INTELLIGENCE (AI)

- 1) EXPECT EXPONENTIAL GROWTH
- 2) TRANSFORMING ALL INDUSTRIES
- 3) HAPPENING NOW
- 4) ROBO GLOBAL® ROBOTICS AND AUTOMATION INDEX ETF
- 5) INVESTMENT OPPORTUNITY



THE ROBOTICS GROWTH CURVE

THE PAST, PRESENT, AND FUTURE OF THE ROBOTICS ECONOMY



Today: \$64 Billion

– ADVANTAGEOUS —

Decreasing automation costs and technology advancements expand applications and improve productivity.

2025: \$1.2 Trillion

— NECESSITY ——

The cycle quickly accelerates, resulting in a shift from a corporate competitive advantage to automate or fail.

Industrial, service & consumer applications











are introduced exclusively to auto manufactures.

ЩÌ



STATEGIC ADVISORY BOARD



HENRIK CHRISTENSEN, PhD

Director of UC San Diego, Contextual Robotics Institute



RAFFAELLO D'ANDREA, PhD

Prof. of Dynamics Systems & Control; Co-Founder of Kiva



KEN GOLDBERG, PhD

Chair, Industrial Engineering, Operations Research Dept, UC Berkley



MANISH KOTHARI, PhD

President of SRI Ventures, VP of SRI International



WYATT NEWMAN, PhD

Prof. of Humanoid, Robotics & AI, 10+ Patents, 130 Publications




LOUIS-VINCENT GAVE

Gavekal Founder; CEO Money Management & Global Research



MORTEN PAULSEN

CLSA, Head of Research for Robotics and Machinery Industry



FRANK TOBE

Publisher and Editor of The Robot Report

ROBO CLASSIFICATION SYSTEM

THE INDEX HAS 84 MEMBERS

TECHNOLOGIES: 42 Holdings

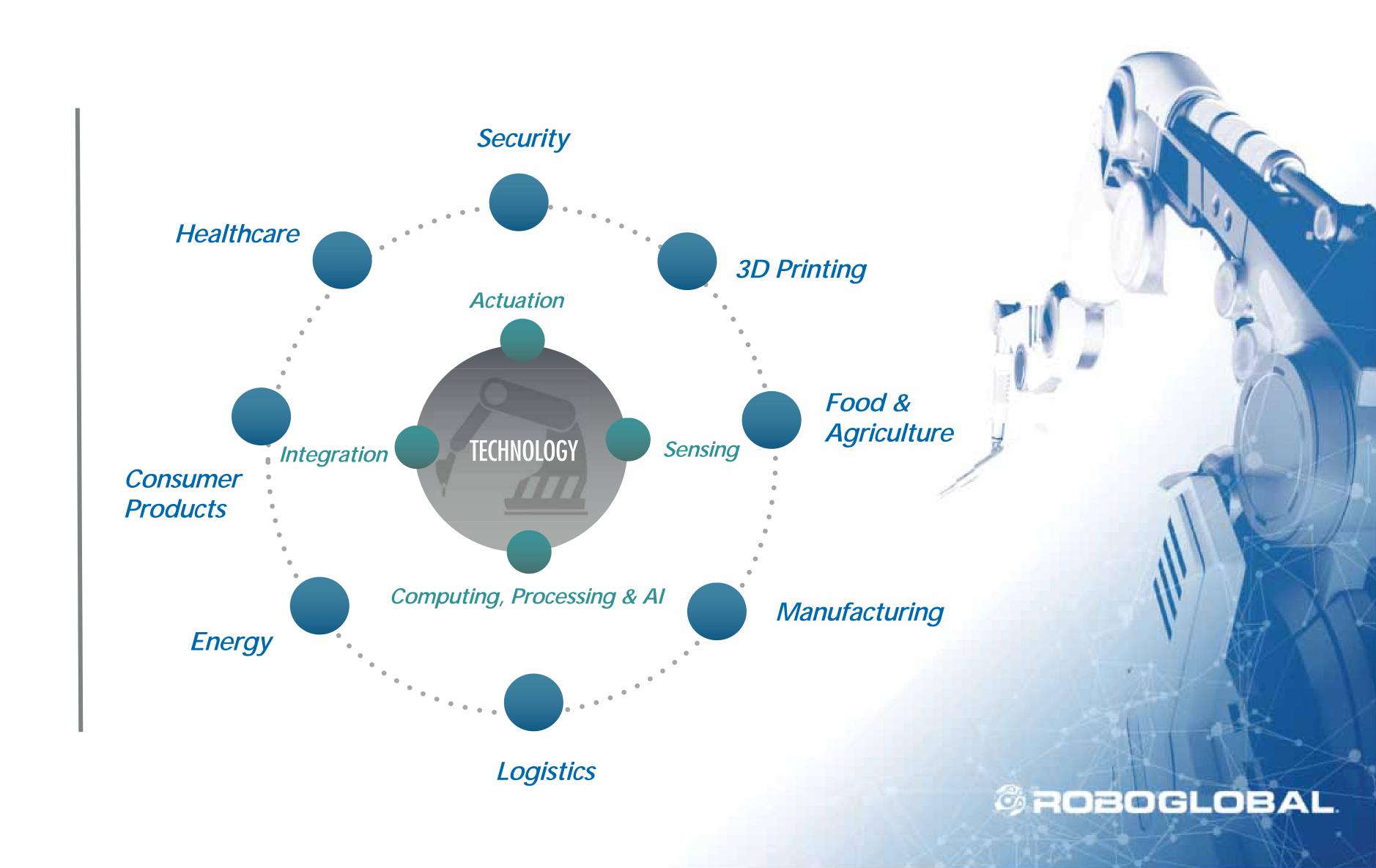
TECHNOLOGY —

Companies with products and services that enable robots to "think, sense and act".

APPLICATIONS: 42 Holdings

APPLICATIONS -

Companies that deploy robotic and automation technology into a product, service or manufacturing process to increase efficiency and productivity.



APPLICATIONS

INDUSTRIES WHERE ROBOTIC TECHNOLOGY IS BEING DEPLOYED

Industrial Manufacturing

- Factory robots
- Co-bots



Logistics Automation

- Materials Handling
- Warehouse robots



3D Printing

- Additive manufacturing
- Prototyping



Consumer Products

- Drones
- Home automation



Security

- UAVs
- Rescue robots



Food & Agriculture

- Farming robots
- Self-driving tractors



Healthcare

- Surgical robots
- Exoskeletons



Energy

Remotely Operated Vehicles





INDEX METHODOLOGY

GLOBAL DATABASE:

1,000 COMPANIES

- Proprietary classification system w/12 subsectors
- Industry coverage team
- Deep, focused industry with experience and access

TRADED UNIVERSE:

300+ COMPANIES

- Steps 1-3 below applied
- 100+ Companies

ROBO INDEX: 84 COMPANIES

• Index filters applied

INDUSTRY CLASSIFICATION

- 1. Company must fit into 1/12 subsectors
- 2. Min threshold for % of robotics & automation revenue must be met
- 3. Company must be positioned as a market and growth leader

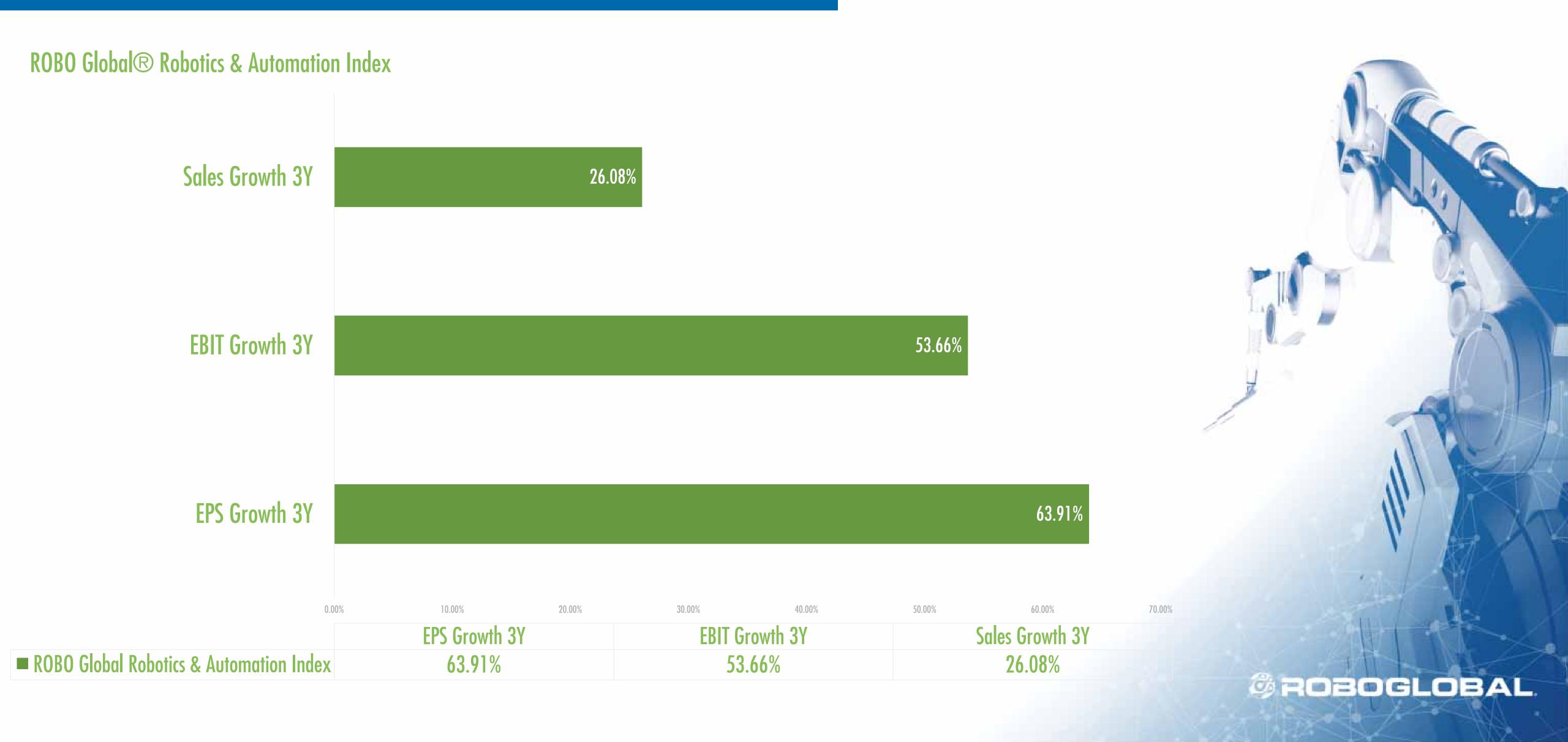
INDEX METHODOLOGY

- Eligible Exchange
- Liquidity Filters
- Market Cap Filters
- ESG Filters



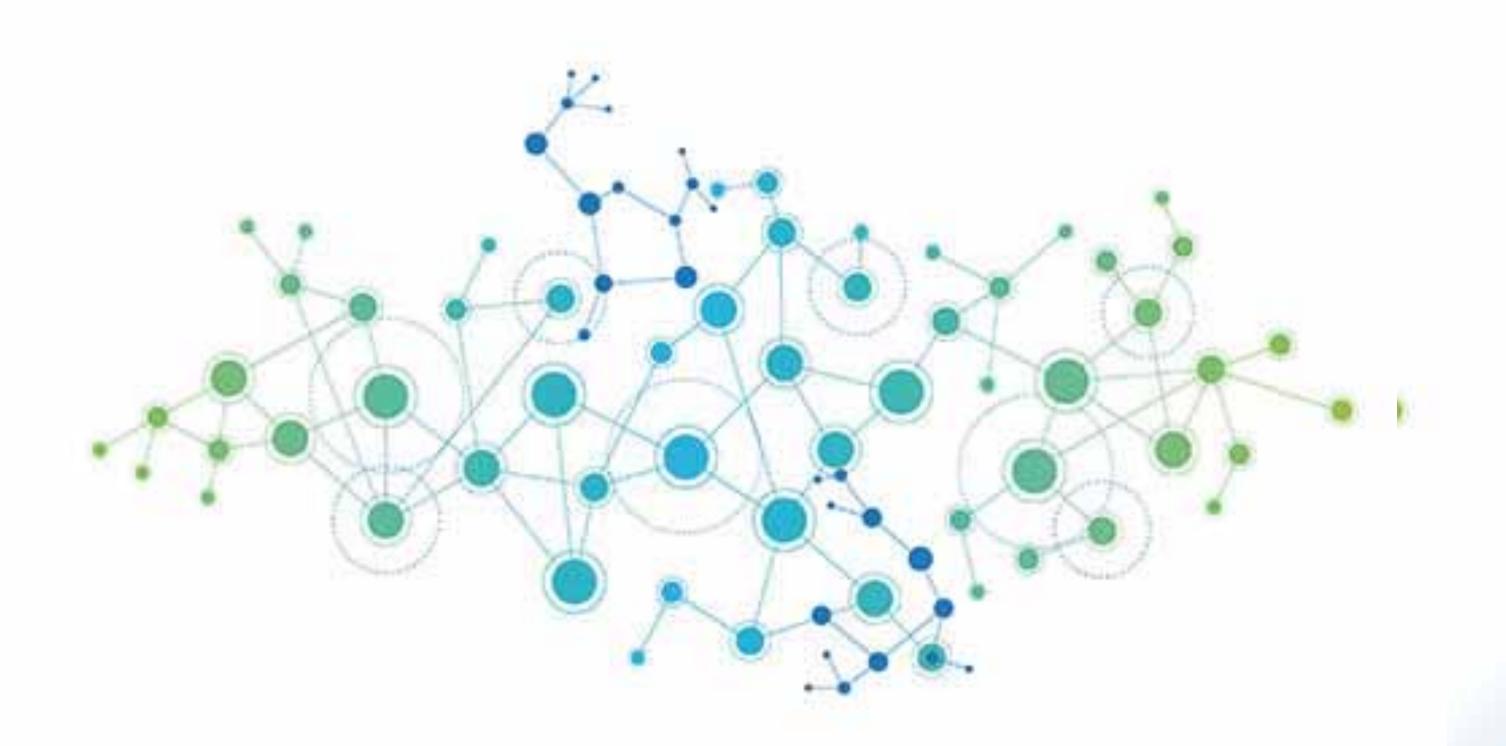
* For existing index members a lower Trading Volume and Market Cap filter is applied to drive stability

SIGNIFICANT GROWTH OPPORTUNITY



ARTIFICIAL INTELLIGENCE

TECHNOLOGY WORKING AS AN EXTENSION OF OURSELVES - TRANSFORMING ALL INDUSTRIES









Easter morning 1900: 5th Ave, New York City. Spot the automobile.



Source: US National Archives.

Easter morning 1913: 5th Ave, New York City. Spot the horse.



Source: George Grantham Bain Collection.



1900

Automobile Introduced in Developed Countries


13 YEARS FOR TOTAL TRANSFORMATION



Mass Adoption of the Automobile



THEN AND NOW — DIGITAL REVOLUTION





Source: Bl Intelligence



2015

Over 253 Million Cars on U.S. Roads; 95% of Households Own a Car FIVE YEAR CAGR:

134%



2020

10 Million Self-driving
Car Projected to be on
the Roads

ROBOTIC AND AI REVOLUTION

- automate complex tasks
- multiple industries or roles
- > self-learn for repeatability at scale
- complement and enhance human ability
- improve capital efficiency
- boost productivity

ROBOT OPERATING SYSTEM (ROS)

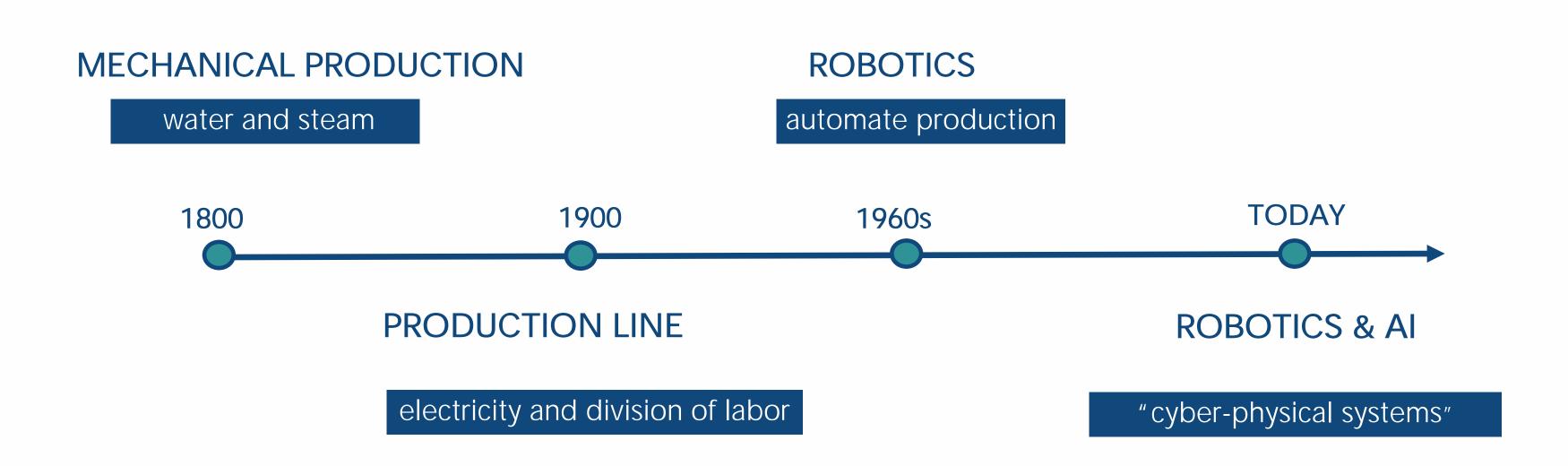
3D SENSORS

recent and emerging means to obtain topographical data of environments, key to both navigation and manipulation



ROBOTICS & AI REVOLUTION

INDUSTRY 4.0 — THE MARRIAGE OF MECHANICAL, DIGITAL & PHYSICAL





NEURAL NETWORKS

Cost curve of high-performance computing is dropping

GPU's (Graphics Processing Units)

Recent breakthroughs

> ImageNet classification performance

> MNIST character recognition


> Google search engine replacement

> Speech recognition

> Text understanding



DEEP LEARNING IN ROBOTS












DEEP LEARNING IN VEHICLES



Applicability to 3D Image Recognition/Scene Detection

- > Point clouds with RGB and depth data with xyz coordinates
- Useful for scene decomposition and recognition
- More detailed than typical 2D approaches



http://www.nvidia.com/object/drive-px.html



- > DRIVE PX with Sensor Fusion
- ROBO Global Index Company



AUTONOMOUS TRUCKS



400,000 CRASHES

Annually in relationship to truck driving, killing about 4,000 people

50,000 BEERS

First autonomous truck delivery on Oct 25, 2016

- In almost every case, human error is to blame.
- Synergy with autonomous vehicles, mobile manipulators, automated warehouses, smart wheelchairs



RECENT AI INVESTMENTS

"In the long run, I think we will evolve in computing from a mobile-first to an Al-first world,"

-Google CEO Sundar Pichai



\$15.2 BILLION

Raised since 2012 for a total of 2,320 Al fundings.

700

Total AI fundings in 2016 alone

\$2.1 BILLION

Raised in 1Q17 alone for 280 Al fundings.



MACHINE VISION



A man holding a tennis racquet on a tennis court.



A group of young people playing a game of Frisbee



Two pizzas sitting on top of a stove top oven



A man flying through the air while riding a snowboard





10% ROBO PORTFOLIO ALLOCATION

Portfolio Diversification Benefits

- adding unique source of alpha from RAAI
- ▶ 8% increase to Mid-Small Companies
- ▶ 6% increase in growth companies
- ▶ 1.4% increase in international companies

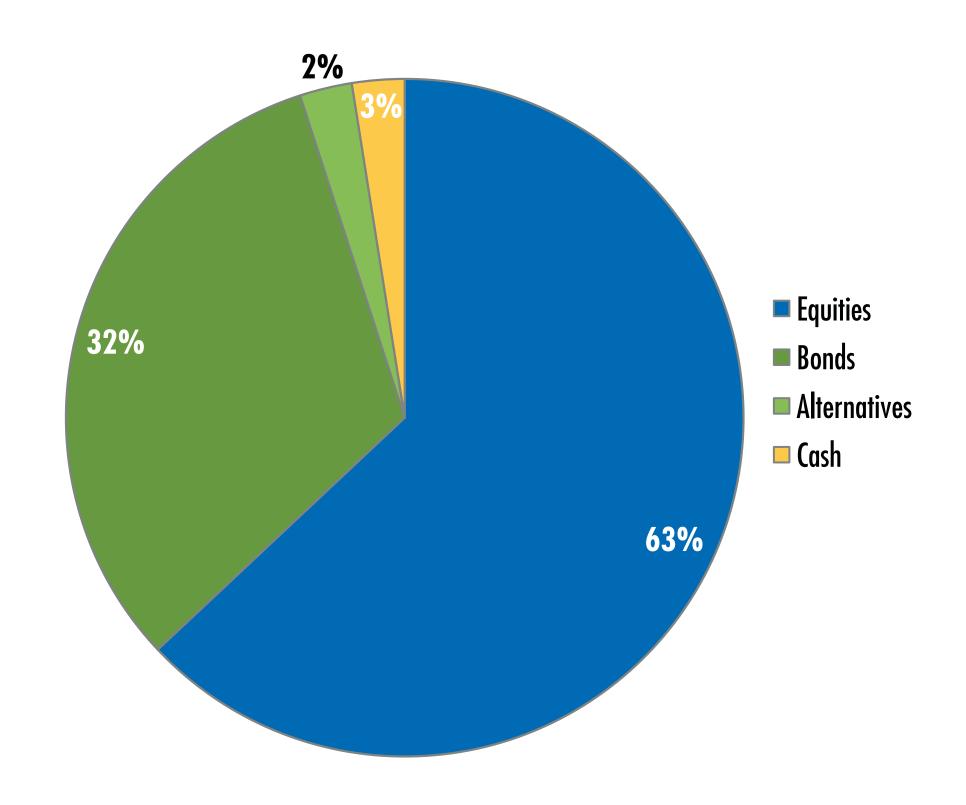
3 yr. returns ending 7/31/2017

- increased portfolio returns
- improved portfolio risk-adjusted returns
- increased diversification with less than 3% overlap with broad market indices

Where to use ROBO

- ▶ FAANG replacement / rebalance on valuations
- US technology fund
- US growth fund

Moderate Conservative Portfolio



CONCLUSION

The Robotics & Automation landscape is enabling a technological revolution that will fundamentally change how we work and live. Robotics has transitioned from an industrial application to multiple applications across the entire economy. The ROBO Index provides diversified exposure to the "value chain" of Robotics & Automation.

ROBOTICS, AUTOMATION & AI

- Is positioned to outperform the global market.
- Is becoming increasingly visible in every aspect of our daily and business life.
- Is a solution for emerging trends across the world from decreasing productivity growth to demographic shifts.

ROBO GLOBAL

- Leading team of industry and financial analysts.
- Developed the industry classification system to capture entire market.
- Created the first index in August 2013.



DISCLAIMER



Copyright © 2017 by ROBO Global, LLC. All rights reserved. ROBO Global® is a registered trademark of ROBO Global, LLC. ROBO Global, LLC is referred to as "ROBO." Redistribution, reproduction and/or photocopying in whole or in part are prohibited without written permission. This document does not constitute an offer of services in jurisdictions where ROBO does not have the necessary licenses. All information provided by ROBO is impersonal and not tailored to the needs of any person, entity or group of persons. The ROBO Global® Robotics and Automation Index and the ROBO Global® Robotics and Automation UCITS Index (the "Indices") are the property of ROBO who have contracted with Solactive AG to calculate and maintain the Indices. The Indices are not sponsored by Solactive AG or its affiliates. Neither Solactive AG, nor any of their affiliates will be liable for any errors or omissions in calculating the Indices. Closing prices for the Indices are calculated by Solactive AG based on the closing price of the individual constituents of the index as set by their primary exchange. Historical performance illustrations in the Indices are based on a backcast calculation. A backcast calculation can be materially different from a backtest analysis. Past performance of an index is not a guarantee of future results. The value of investments may go down as well as up and potential investors may not get back the amount originally invested. It is not possible to invest directly in an index. Exposure to an asset class represented by an index is available through investable instruments based on that index. ROBO makes no assurance that investment products based on the index will accurately track index performance or provide positive investment returns. A decision to invest in any such investment fund or other investment vehicle should not be made in reliance on any of the statements set forth in this document. ROBO is not in a position to give advice on the suitability of any investments for potential investors. Prospective investors are advised to make an investment in any such fund or other vehicle only after carefully considering the risks associated with investing in such funds, as detailed in an offering memorandum or similar document that is prepared by or on behalf of the issuer of the investment fund or other vehicle. Inclusion of a security within an index is not a recommendation by ROBO to buy, sell, or hold such security, nor is it considered to be investment advice. It is not intended that anything stated in this factsheet should be construed as an offer or invitation to buy or sell any investment in any Investment Fund or other investment vehicle referred to in this website, or for potential investors to engage in any investment activity. No Investment Fund or other investment vehicle based on the Indices is sponsored, promoted, sold or supported in any other manner by ROBO or Solactive AG (the "Index Parties") nor do the Index Parties offer any express or implicit guarantee or assurance either with regard to the results of using the Indices and/or an Index trademark or an Index price at any time or in any other respect. The Index Parties use their best efforts to ensure that the Indices are calculated correctly. Irrespective of their obligations towards the Company, the Index Parties have no obligation to point out errors in the Indices to third parties including but not limited to investors in, and/or financial intermediaries of, any Investment Funds or other investment vehicles. Neither publication of the Indices by Solactive AG nor the licensing of the Indices or an Index trademark by ROBO for the purpose of use in connection with any Investment Fund or other investment vehicle based on the Indices constitutes a recommendation by the Index Parties to invest capital in any such fund or investment vehicle nor does it in any way represent an assurance or opinion of the Index Parties with regard to any investment in such fund or investment vehicle. These materials have been prepared solely for informational purposes based upon information generally available to the public from sources believed to be reliable. No content contained in these materials (including index data, ratings, credit-related analyses and data, model, software or other application or output therefrom) or any part there of (Content) may be modified, reverse-engineered, reproduced or distributed in any form by any means, or stored in a database or retrieval system, without the prior written permission of ROBO. The Content shall not be used for any unlawful or unauthorized purposes. ROBO and its third-party data providers and licensors (collectively "ROBO Parties") do not guarantee the accuracy, completeness, timeliness or availability of the Content. ROBO Parties are not responsible for any errors or omissions, regardless of the cause, for the results obtained from the use of the Content. The content is provided on an "as is" basis. ROBO Parties disclaim any and all express or implied warranties, including, but not limited to, any warranties of merchantability or fitness for a particular purpose or use, freedom from bugs, software errors or defects, that the content's functioning will be uninterrupted or that the content will operate with any software or hardware configuration. In no event shall ROBO Parties be liable to any party for any direct, indirect, incidental, exemplary, compensatory, punitive, special or consequential damages, costs, expenses, legal fees, or losses (including, without limitation, lost income or lost profits and opportunity costs) in connection with any use of the Content even if advised of the possibility of such damages. ROBO Parties and their respective employees, affiliates and partners hereby exclude, to the extent permitted by applicable law, all liability in connection with the use of this factsheet.

CE CREDITS

This webcast qualified for the following continuing education credits:

CFP Board – 1 hour CIMA®, CIMC® or CPWA® – 1 hour

If you would like to receive credit for participating in this webcast, please follow the directions below.

*NOTE: YOU WILL HAVE 10 DAYS TO REPORT COMPLETION OF THIS WEBCAST VIA OUR WEBSITE.

FINANCIAL ADVISOR MAGAZINE WILL THEN REPORT TO THE CFP BOARD AND CIMA ON YOUR BEHALF.

AFTER 10 DAYS THE WEBCAST WILL NO LONGER BE AVAILABLE FOR REPORTING.

- 1. Visit our website at http://www.fa-mag.com/ce_center.php
- 2. Select the designation you would like to report the webcast to.
- 3.If you have already registered to complete and report CE credits with us, please login using your username and password. If you are new to our CE Center, please complete a registration form in its entirety.

(Note: You will need to supply your ID# generated from the CFP Board or IMCA.)

- 4.Once you are logged in to your CE Center account, SCROLL TO THE BOTTOM OF THE PAGE to find the list of CE exams and webcasts we offer. (Please read the important information on that page regarding the CE reporting process.)
- 5.Click on the webcast you are interested in and complete the short questionnaire and print the "Certificate Of Completion" page for your records.
- 6.The webcast credit will be reported by *Financial Advisor* magazine the first week of the new month for the previous month. Allow 10 business days for the credit to be posted on your account.

If you have any questions regarding CE credit reporting, please email Sherri Scordo at sherri@fa-mag.com

To view the slides and a recording of this webcast please visit:

http://_www.fa-mag.com/RoboGlobalWebcastOct12

For upcoming webcasts, please visit: http://www.fa-mag.com/webcasts.html
Please send your questions, comments and feedback to: http://www.fa-mag.com/webcasts.html

Presented by







