




www.fa-mag.com



www.pw-mag.com

Presented by



Income Producing Alternatives: Understanding Business Development Companies (BDCs)



Forward-Looking Statements

This presentation may contain certain forward-looking statements, including statements with regard to the future performance of Fifth Street Senior Floating Rate Corp. ("Fifth Street Senior Floating Rate Corp." or "FSFR") and/or Fifth Street Finance Corp. ("Fifth Street Finance Corp." or "FSC"). Words such as "believes," "intends," "expects," "projects," "anticipates," "estimates," and "future" or similar expressions are intended to identify forward-looking statements. These forward-looking statements are subject to the inherent uncertainties in predicting future results and conditions. Certain factors could cause actual results to differ materially from those projected in these forward-looking statements, and such factors are identified in Fifth Street Senior Floating Rate Corp.'s and/or Fifth Street Finance Corp.'s filings with the Securities and Exchange Commission. Fifth Street Senior Floating Rate Corp. and Fifth Street Finance Corp. undertake no obligation to update or revise any forward-looking statements, whether as a result of new information, future events or otherwise.

This presentation is neither an offer to sell nor a solicitation of an offer to purchase securities of Fifth Street Senior Floating Rate Corp. and/or Fifth Street Finance Corp. Such an offer or solicitation can only be made by way of the applicable company prospectus and otherwise in accordance with applicable securities laws.

The summary descriptions and other information included herein and any other materials provided to you by Fifth Street Floating Rate Corp., Fifth Street Finance Corp. or their representatives are intended only for informational purposes and convenient reference. The information contained herein is not intended to provide, and should not be relied upon for, accounting, legal or tax advice or investment recommendations. Before making an investment decision with respect to the applicable company, investors are advised to carefully review an applicable prospectus to review the risk factors described therein, and to consult with their tax, financial, investment and legal advisors. These materials do not purport to be complete, and are qualified in their entirety by reference to the more detailed disclosures contained in an applicable prospectus and the applicable company's related documentation.

No representation or warranty, express or implied, is made as to the accuracy or completeness of the information contained herein, and nothing shall be relied upon as a promise or representation as to the future performance of either Fifth Street Finance Corp. or Fifth Street Senior Floating Rate Corp.



Today's Speaker



Rich Petrocelli, CPA Managing Director, Finance Fifth Street Management LLC

- Over 20 years of experience in investment management, private equity and corporate reorganizations
- Previously served as Chief Financial Officer,
 Chief Compliance Officer and Secretary at
 Saratoga Investment Corp., a publicly-traded BDC
- Received his B.S.B.A. from Georgetown University and an M.B.A. from New York University's Stern School of Business





About Fifth Street Management LLC





KEY FACTS:

- Platform founded in 1998
- \$4.5B+ in AUM with a core focus on credit strategies
- Headquartered in Greenwich, CT, with locations across the country
- ~80 professionals
- The investment adviser of two publicly-traded BDCs:
 - Fifth Street Finance Corp. (FSC), one of the largest BDCs in the country
 - Fifth Street Senior Floating Rate Corp. (FSFR), which focuses on 100% senior, floating rate securities





What is a BDC?







What Do Your Clients Care About?

☐ S¢	aving for Retirement
□ G	enerating Stable Income
□ P	ositioning for Rising Interest Rates
	Diversification
	Being Risk Adverse
	Built-in Liquidity





What Do Your Clients Care About?



BDCs may be the answer.



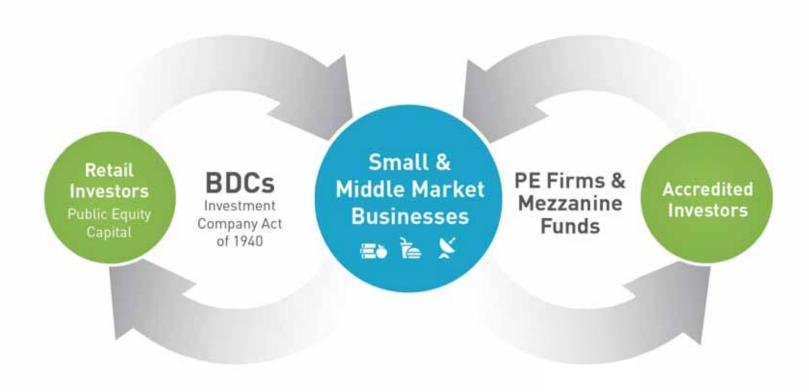


What is a BDC?

- Created by Congress in 1980 as a result of a lack of lending by banks to small and mid-sized businesses
- Regulated by the Investment Company Act of 1940
- Provided Regulated Investment Company (RIC) status in 1990
- A special type of closed-end fund that:
 - Provides growing, private companies access to capital
 - Enables private equity funds to access the public capital markets
 - Enables retail investors to participate in the upside of pre-IPO investing with complete liquidity*



What is a BDC?







How Did the BDC Industry Develop?

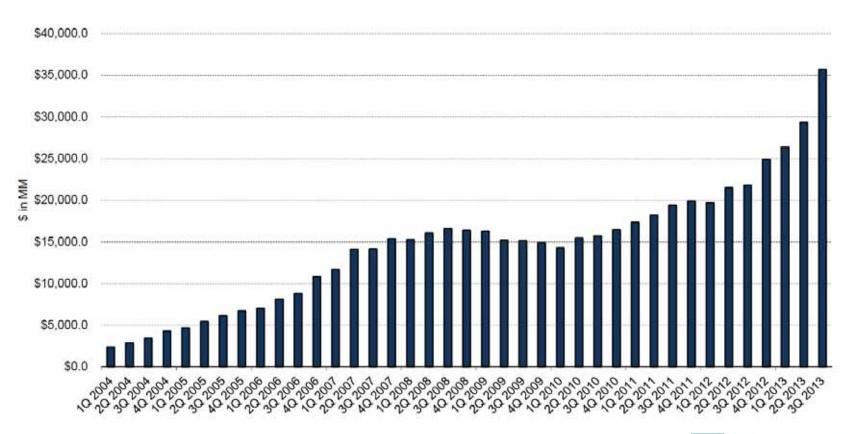
- In early 2002, there were 4 publicly-traded BDCs with assets of \$4.2 billion
- In 2004, Apollo Investment Corporation raised \$930 million in less than three months which ignited the growth of the BDC industry
- New and existing BDCs proliferated in the mid-2000s to help finance the rise in private equity M&A
- After the credit crisis, the industry continued to grow, as traditional banks pulled back from lending to non-investment grade companies and alternative lenders stepped in to fill the void
- Approximately 40 actively traded BDCs have over \$30 billion in market capitalization (as of 3/31/14)





BDC Growth

Estimated Total BDC Loan Balances Since 2004¹






Regulatory constraints and the long-term trend of bank consolidation have made lending to below investment grade private companies less profitable for banks.





Alternative Lenders Have Stepped in to Fill the Void





BDC Qualifications

In order to become a BDC/RIC, a number of conditions must be met. The main ones include:

- 1. Income Distribution
- 2. Diversification
- 3. Leverage Constraints
- 4. Managerial Assistance





Income Distribution

- A BDC may elect to be taxed as a Regulated Investment Company (RIC) under the Internal Revenue Code
- Taxation as a RIC allows for "pass through" tax treatment for income and capital gains that are distributed to shareholders
 - Structure similar to Real Estate Investment Trusts (REITs) and Master Limited Partnerships (MLPs)
- To maintain RIC status, a BDC must distribute at least 90% of its taxable annual net income to shareholders
- This structure enables BDCs to bypass corporate income taxes and pay shareholders dividends that are only taxed once instead of twice



Diversification

- Congress requires BDCs to remain sufficiently diversified in order to protect shareholders from excessive risks
 - More than half of a BDC's portfolio must be in investments that each represent less than 5% of total assets
 - BDCs must limit investment size so that no single investment exceeds 25% of assets
 - A BDC must have at least 70% of its investment portfolios in qualifying assets
 - Qualifying assets are defined as private debt or equity investment in private, or "thinly traded" companies (i.e. below \$250 million market cap)
 - A BDC can generally invest with flexibility in non-qualifying assets that do not fall within the "70% basket"



Leverage Constraints

- A BDC's ratio of total debt to total equity cannot surpass a 1:1 level¹
 - For example, a BDC with \$50 in equity can borrow up to \$50 of debt
 - A BDC would then be able to invest \$100 in growing businesses



 Traditional closed-end funds' total leverage ratio cannot exceed a 1:3 threshold



 On a relative basis, BDCs employ much lower leverage than banks and agency mortgage REITs, which have exhibited average leverage ratios of 8:1 and 7:1, respectively²

Managerial Assistance

- Unlike traditional investment managers that invest passively,
 BDCs must make significant managerial assistance available to portfolio companies
 - Often provided through board observer rights and active board participation
 - Allows BDCs to enhance investment returns, while ensuring protective measures can be taken to protect the value of BDCs' investments in private companies





Transparency: What are the Reporting Requirements?

- Form 10-K (Annual Report)
- Form 10-Q (Quarterly Report)
- Form 8-K (Current Report)
- Proxy Statements
- Sections 13 and 16 Filings
 - Forms 3, 4 or 5 for reporting beneficial ownership by insiders
 - Schedules 13D and 13G for reporting beneficial ownership by others
- Regulation G and Regulation FD
- Comply with the Sarbanes-Oxley Act of 2002
- Disclosure Controls and Procedures
- Internal Control over Financial Reporting/Attestation





How do BDCs Value Their Assets

- Investments are reported at fair value
- FASB ASC 820 Fair Value Measurements and Disclosures
- Fair Value Price that would be received to sell an asset or paid to transfer a liability in an orderly transaction between market participants at measurement date
- Regulated investment companies also governed by definition of "value" in Investment Company Act of 1940 further interpreted in SEC Codification of *Financial Reporting Policies* section 404.03 – "fair value as determined in good faith by the board of directors"





What are the Potential Benefits of Investing in BDCs?

- Attractive, Recurring Dividends
- Access to Private Middle Market Companies
- Built-In Liquidity
- All-in-One Diversification
- Position for Rising Interest Rates





Attractive, Recurring Dividends

Dividend Yield¹



Fifth Street
Senior Floating
Rate Corp.
[NASDAQ: FSFR]

*Paid Quarterly



¹ FSC dividend yield as of June 5, 2014 based on annualized monthly dividend rate of \$0.0833 per share declared by FSC's Board of Directors through August 2014. FSFR dividend yield as of June 5, 2014 based on annualized quarterly dividend rate of \$0.30 per share declared by FSFR's Board of Directors through September 30, 2014. Twelve month trailing yields as of June 5, 2014 for Master Limited Partnerships (MLPs) are represented by the JPMorgan Alerian MLP ETN, high yield bonds by the iShares iBoxx USD High Yield Corporate Bond ETF, Real Estate Investment Trusts (REITs) by the iShares US Real Estate ETF and U.S. Treasuries by the 10-year U.S. Treasury Bond. Individuals cannot invest directly in an index.





Why is the yield so high? Does this mean high risk?





Access to Middle Market Credits With Built-In Liquidity

ACCESS:

LIQUIDITY:

By investing in a BDC, your clients will gain exposure to private, growing small and midsized businesses - an opportunity typically only available to institutional investors like pensions and endowments through private funds.

When investing in a publicly-traded BDC, investors retain the flexibility to buy and sell.

FSC, for instance, has a daily trading



















WHATCOUNTS















volume of 1.5M shares.



















All-in-One Diversification

FSC's Portfolio at Fair Value as of March 31, 2014

BDCs are structured to act more like diversified mutual funds than single securities.

FSC's \$2.7 billion portfolio is spread across 124 small and mid-sized companies in 35+ industries.

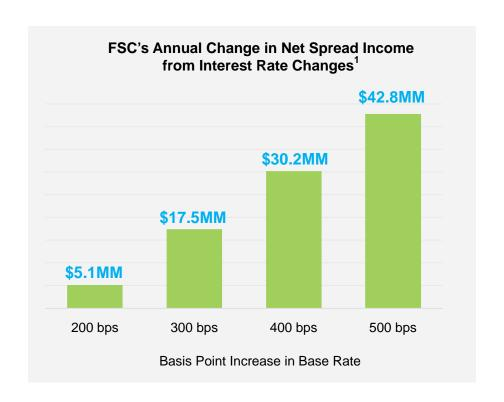
SC PORTFOLIO MIX

15%	Healthcare Services
13%	IT Services
12%	Commercial Services & Supplies
11%	Education Services
9%	Oil & Gas Equipment & Services
7%	Advertising
5%	Specialized Finance
4%	Specialty Retail
4%	Consumer Durables & Apparel
4%	Capital Goods
3%	Consumer Discretionary
3%	Healthcare Equipment & Technology
3%	Pharmaceuticals
3%	Aircrafts
5%	Other



Position for Rising Interest Rates

- Over half of FSC's borrowings are at fixed rates, while ¾ of its lending is at floating rates
- FSFR's portfolio consists of 100% senior, floating rate investments







How to Differentiate between BDCs

- Management Team
- 2. Capital Structure Focus
- 3. Floating Rate vs. Fixed Rate Portfolio Composition
- 4. Origination Platform vs. Buying in Secondary Markets
- 5. Sponsored vs. Unsponsored Deals
- 6. Credit Quality
- 7. Quality of Earnings (Level of PIK Income)



"BDCs – The Equity REITS of the Future"

Some industry analysts expect BDCs to follow a similar market capitalization growth trend to Equity REITs, due to similarities between the investment models

 Today, ~50 million Americans (16% of the U.S. population) own REITs in their 401(K)s and the industry's market capitalization has surpassed \$600 billion

Similarities

- Strong returns relative to the market and peers
- Stable and consistent dividends
- Liquid access to an illiquid asset class
- BDCs offer significant portfolio diversification and access to active management
- Recession Tested

Differences

- BDCs are not yet institutionalized
- Funding costs are elevated
- Institutional ownership is lower than for REITs







Thank you!

For Investor Relations Inquiries:

Phone: (914) 286-6855

Email: ir@fifthstreetfinance.com

Follow Us!





youtube.com/FifthStreetFSC



CE CREDITS

This webinar qualified for 1.0 hour of CFP CE Credit and 1.0 hour of CIMA®, CIMC®, or CPWA® CE credit. If you would like to gain credit for participating in this webinar, please follow the directions below to do so.

- 1. Visit our website at http://www.fa-mag.com/ce_center.php
- 2. Select the designation you would like to report the webinar to. Choose from either CFP Board or IMCA.
- 3. If you have already registered to complete and report CE credits with us, please login using your username and password. If you are new to our CE Center, please complete a registration form in its entirety. (Note: You will need to supply your ID# generated from the CFP Board or IMCA.)
- 4. Once you are logged in to your CE Center account, please read the important information regarding the CE reporting process. After you have done this, continue to scroll towards the bottom of the page to find the list of CE exams and webinars we offer.
- 5. Click on the webinar you are interested in. (Please note that the webinar title begins with the word "Webinar THEN THE NAME.)
- 6. You will be asked a question regarding the webinar that must be answered correctly.
- 7. If answered correctly, you will be prompted to a "Certificate Of Completion" page. Print this page and keep a copy for your record.
- 8. The webinar credit will be reported by *Financial Advisor* magazine the first week of the new month for the previous month. Allow 10 business days for the credit to be posted on your account.

*Please note that you must report your CE credit within 48 hours of receiving the thank you from Go To Webinar.

If you have any questions regarding CE credit reporting, please email Sherri Scordo at sscordo@fa-mag.com

For upcoming webinars, please visit: http://www.fa-mag.com/webcasts.html

To view the slides and a recording of this webinar please visit: http://www.fa-mag.com/fsjune18

Please send your questions, comments and feedback to: dzarcaro@fa-mag.com

Presented by

